

Corporate Presentation November 2023

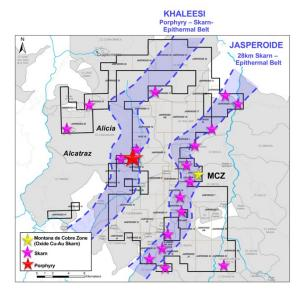
C3METALS.COM

#### FORWARD-LOOKING STATEMENT

- Forward-Looking Statement This presentation contains certain statements that may constitute forward-looking information under applicable securities laws. All statements, other than those of historical fact, which address activities, events, outcomes, results, developments, performance or achievements that C3 Metals anticipates or expects may or will occur in the future (in whole or in part) should be considered forward-looking information. In some cases, forward-looking information is identified by the use of terms and phrases such as "anticipate", "believe", "could", "estimate", "expect", "intend", "may", "plan", "predict", "project", "will", "would", and similar terms and phrases, including references to assumptions. Such information may involve, but is not limited to, comments with respect to strategies, expectations, planned operations or future actions. These forward-looking statements are based on currently available competitive, financial and economic data and operating plans as of the date of this presentation but are subject to known and unknown risks, uncertainties and other factors that may cause actual results, performance or achievements or industry results to be materially different from those expressed or implied by such forward-looking information. Such factors are based on information currently available to C3 Metals, including information obtained from third-party industry analysts and other third-party sources, and are based on management's current expectations regarding future growth, results of operations, future capital (including the amount, nature and sources of funding thereof) and expenditures. The forward-looking information contained in this presentation is expressly qualified by this cautionary statement
- A number of risks, uncertainties and other factors could cause actual results to differ materially from the results discussed in the forward-looking information, including, but not limited to, the following: risks associated with reliance on key personnel; financial health of C3 Metals' and its related cash flows; general industry and market conditions and growth rates; failure to realize anticipated benefits of acquisitions and monetization opportunities; legislative and regulatory developments; reliance on major customers; general economic conditions and levels of economic activity including interest rate and currency exchange rate fluctuation; current global financial conditions; failure to realize on growth initiatives; financing risks; degree of competition in the industry; risks associated with the development of projects; changes in employee relations; control of costs and expenses including inability to repay maturing debt and to fund capital expenditures and future acquisitions and dependence on information systems and technology; retaining main customers risk.
- Forward-looking information reflects C3 Metals' current beliefs and is based on information currently available to C3 Metals and on assumptions it believes to be reasonable. In some instances, material factors or assumptions are discussed in this presentation in connection with statements containing forward-looking information. Such material factors and assumptions include, but are not limited to: the Company's ability to execute on its business plan; the continued success of business development activities; new assets or projects will continue to be added to the Company's portfolio. The forward-looking information is made as of the date of this presentation and C3 Metals assumes no obligation to update or revise such information to reflect new events or circumstances, except as may be required by applicable law. Because of the risks, uncertainties and assumptions contained herein, prospective investors should not read forward-looking information as guarantees of future performance or results and should not place undue reliance on forward-looking information. Nothing in this presentation is, or should be relied upon as, a promise or representation as to the future.
- There is no warranty or guarantee given by any person as to any forecast or financial outlook contained herein. In addition, such forecasts and financial outlooks reflect various assumptions by C3 Metals. Although C3 Metals believes these assumptions to be reasonable, C3 Metals can give no assurance that such assumptions will prove to be correct and readers are cautioned that such assumptions may prove to be incorrect. The actual results achieved will vary from the forecast or financial outlook results and the variations may be material. There is no guarantee that any forecasts or financial outlooks will be achieved in whole or in part. To the extent any forward-looking statements contain forecasts or financial outlooks, such information is being provided solely to enable a reader to assess C3 Metals' financial condition and its operational history and experience in the resource exploration industry. Readers are cautioned that this information may be not appropriate for any other purpose, including investment decisions.
- Industry and other statistical data presented in this presentation, except where otherwise noted, have been compiled from sources and participants which, although not independently verified by C3 Metals, are considered by C3 Metals to be reliable sources of information. References in this presentation to research reports or to articles and publications should be not construed as depicting the complete findings of the entire referenced report or article.
- Data for the Jasperoide Project was retrieved from Hochschild Mining's database and internal reports. Hochschild was operator on the Jasperoide project from 2011 to 2012 and completed 2 drill Programs. C3 Metals had access to the entire drill database and was confident that the reporting of the information was to industry standard practice. The Company has not completed sufficient work to verify all the historic information on the Jasperoide Project.
- The Qualified Person responsible for the technical information in this presentation is Stephen Hughes P. Geo., C3 Metals' Vice President Exploration, who has approved the technical information included herein. Any reference to historical estimates and resources should not be relied upon. These are not current and a Q.P. has not done sufficient work to classify these historical estimate and C3 Metals Inc. is not treating the historical estimate as a current resource estimate.

#### A SIMPLE VALUE PROPOSITION AT ~C\$50M MARKET CAP

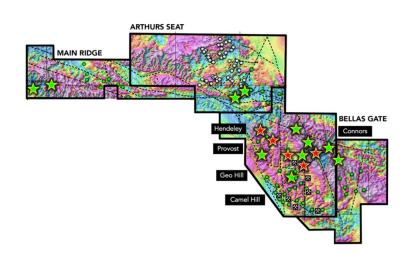
### **PERU**Protected Downside



- Maiden resource justifies current valuation<sup>1</sup>:
  - M&I Mineral Resources 51.9 Mt at 0.50% Cu and 0.20 g/t Au for 569.1M lbs. of Cu and 326,800 oz. Au.
  - Measured 28.6Mt at 0.60% Cu, 0.24 g/t gold for 380.0M lbs. Cu and 218,200 oz. Au.
  - Indicated 23.3Mt at 0.37% Cu, 0.15 g/t gold for 189.1M lbs. Cu and 108,600 oz. Au.
  - Inferred 4.0Mt at 0.32% Cu, 0.11 g/t gold for 28.3M lbs. Cu and 14,600 oz. Au.

#### **JAMAICA**

Near-term Momentum Driver



- Current drill program in Jamaica will provide steady news flow of assay results beginning September 2023
- Limited value in stock today for Jamaican portfolio

<sup>1 &</sup>quot;JASPEROIDE COPPER-GOLD PROJECT CUSCO REGION, PERU NI 43-101 TECHNICAL REPORT MINERAL RESOURCE ESTIMATE" (July 5, 2023)

#### **C3 METALS: Investment Opportunity**

## Good Properties attract Good People and Good People attract Necessary Capital

#### **Good Properties**



Two Copper-Gold
District-Scale Property
Positions

#### **Good People**



Right People In Place to Unlock Value

#### **Necessary Capital**



Foundation in Place to Unlock Value

## **Poised for Discovery**

#### C3 METALS' BOARD & SENIOR MANAGEMENT

#### Serial Resource Industry Value Creators



**DAN SYMONS**President & CEO, Director

- +15 years of mining industry experience in business development, corporate development and investor relations
- Argonaut Gold, Romarco Minerals and Renmark Financial



TONY MANINI BSc (Hons), FAusIMM, FSEG Chairman

- +30 years in exploration, mine development, mine operations, corporate and capital markets
- Rio Tinto, Oxiana, Co-founder EMR Capital



ZIMI MEKA B.Eng (Mech) Hons, FAusIMM, MAICD, FIEAust Independent Director

- +25 years experience in the design, construction and operation of processing and infrastructure globally
- Founder, MD and CEO of Ausenco



FERNANDO PICKMANN LLM Independent Director

- Lawyer and partner in Dentons' Lima Peru office.
   Consultant to Peru Government and legal advisor to resource companies
- President, COO and Director of Regulus Resources



YALE SIMPSON BApSc Independent Director

- +30 years experience
- Co-chairman Extorre Gold Mines Ltd bought by Yamana Gold
- Co-Chairman of Exeter Resources bought by Goldcorp/Barrick



KIMBERLY ANN ARNTSON Independent Director

- Founder, CEO and Director of LARG. Corporate development and finance specialist
- Prodigy Gold, M&A \$340M bought by Argonaut Gold



**STEPHEN HUGHES** BSc (Hons), APGNS, PGO (P.Geo) Vice President Exploration, Director

- +25 years technical and management experience in exploration, development and mine geology
- 12 years Freeport McMoRan Copper & Gold

#### PROVEN TRACK RECORD OF DISCOVERY & SUCCESS

At all Stages of Exploration and Mining

#### A Combination of Capital Markets and Technical Expertise

#### **DAN SYMONS**

Strategic, Entrepreneurial Leader Driving Growth & Success



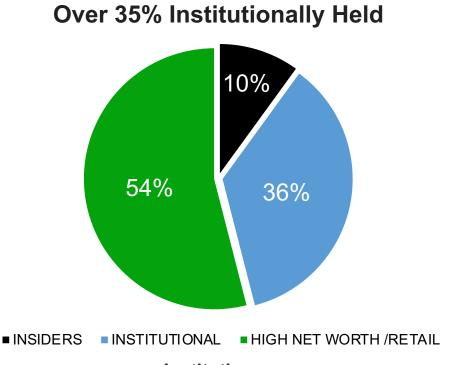
- √ 15+ years mining executive
- Stakeholder relations & corporate development leader
- Key role in highly successful junior-mid tier growth companies
- ✓ M&A transactions over \$950M
- ✓ Equity financings over \$650M
- ✓ Debt financings over \$500M

#### **STEVE HUGHES**

Visionary, Expert
Porphyry Geologist
Unlocking Value
Through Discovery
and Delineation

- +25 years exploration, development
   & technical leadership
- Extensive experience in: Greenfields,
   Delineation and Feasibility
- Mining expertise in: Large Scale Block Cave, Stope & Open Pit
- ✓ Discovery and/or delineation of over 34B lbs. Copper and 47Mozs Gold (14 projects)

#### SHAREHOLDER BREAKDOWN & ANALYST COVERAGE



#### Institutions

INGALLS & SNYDER

Ingalls & Snyder Investment Management

EQUINOX PARTNERS

**Equinox Partners Investment Management** 

RESOURCE CAPITAL FUNDS

Resource Capital Funds



Aegis Funds



Pathfinder Asset Management



J Zechner & Associates

#### **Analyst Coverage**



**Beacon Securities**Michael Curran



Paradigm Capital Lauren McConnell

#### **Recent Financing**

C\$7.0M private placement at C\$0.07 upsized to C\$8.05M due to strong investor demand – scheduled to close November 15, 2023

Financing Oversubscribed

Strong institutional investor participation

#### **CAPITAL STRUCTURE**

#### **CORPORATE INFORMATION**

Pre-consolidation<sup>2</sup> Post-consolidation<sup>3</sup>

Shares Outstanding	804.5M	Shares Outstanding	61.9M
Warrants (avg \$0.19)	6.0M	Warrants (avg \$2.47)	0.5M
Options (avg \$0.09)	38.9M	Options (avg \$1.17)	3.0M
Share Price	C\$0.07	Share Price	C\$0.91
Market Cap (Undiluted)	C\$56.3M	Market Cap (Undiluted)	C\$56.3M

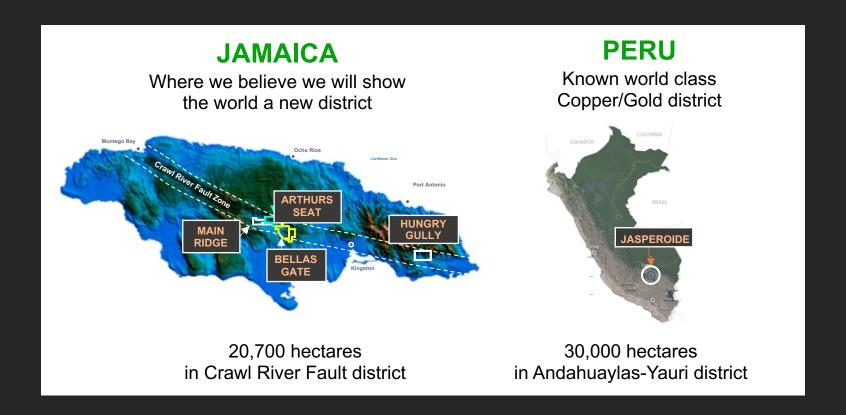
<sup>&</sup>lt;sup>1</sup>Post closing of November 1 & 6, 2023 private placement

<sup>&</sup>lt;sup>2</sup> At November 13, 2023

<sup>&</sup>lt;sup>3</sup> Post consolidation announced November 1, 2023 assuming November 13, 2023 share price and post closing of November 1 & 6, 2023 private placement

#### C3 Metals

# Focused on creating substantive value through the discovery and development of LARGE COPPER-GOLD DEPOSITS



#### **JAMAICA: Government Supportive & Favorable Environment**



Mining 2nd
Largest Industry
in Jamaica



**70+** year

Bauxite industry

- US\$500-600M annual exports
- Alumina refinery in country



75+ years

Mining law in place (since 1947)



150+

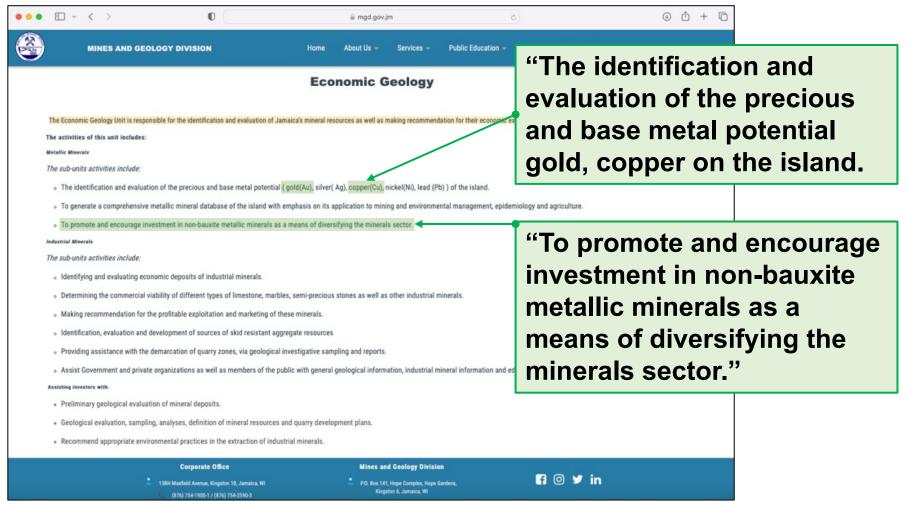
Open-pit limestone / aggregate mines

#### **Jamaican Mining History**

- Historical Mining 1600s and 1800s, Spanish and British
- Modern day gold mine (Pennants) closed as recently as 2004
- Supportive government
- Streamlined permitting
  - Two-three months to obtain five year drill permits

## JAMAICAN GOVERNMENT IS SEEKING INVESTMENT IN METALLIC MINERALS

## MINES AND GEOLOGY DIVISION OF THE MINISTRY OF AGRICULTURE, FISHERIES AND MINES

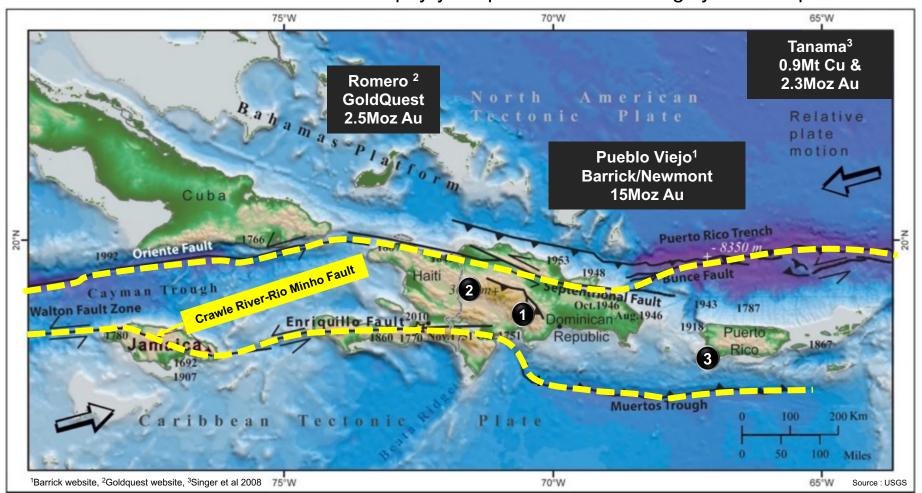


Source: https://mgd.gov.jm/economic-geology MINES & GEOLOGY Division

#### JAMAICA: A Hidden Gem

#### **NEW & EMERGING PORPHYRY & EPITHERMAL DISTRICT**

Crawle River-Rio Minho Fault Porphyry & Epithermal District Highly Underexplored



#### This is the C3 Metals opportunity!

#### STAMFORD HILL AND CHARING CROSS MINED IN 1800s

#### 62 Adits & Multiple Shafts Sunk



Adit to the 2nd Level at Stamford Mine



Closed adit





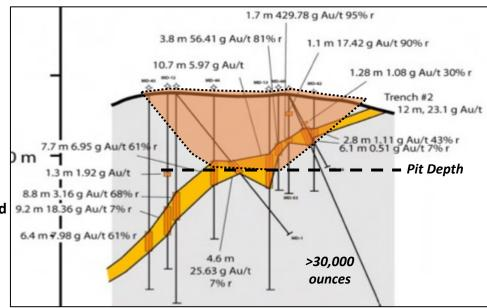
Old mine workings at the Stamford Mine, Bellas Gate SEPL

- British mined high-grade epithermal copper-gold veins in the 1800s
- Stamford Hill and Charing Cross veins mined during the 1850s.
- Operated until 1863
- Reports indicate between 1854-1857, 188 tonnes of copper was shipped to England grading 14.3% Cu.
- Adits between 0.5km to 3.0km from 12 porphyry targets

#### **PENNANTS GOLD MINE (2002 – 2004)**

#### First Gold Deposit in Jamaica to be put into Production

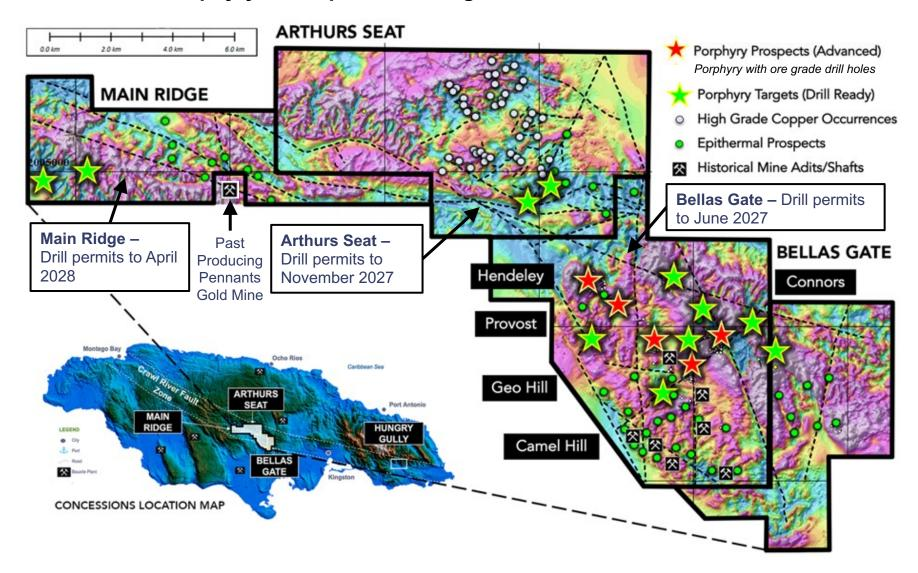
- BHP (1992) defined a 3km gold in soil anomaly, discovered Pennants epithermal veins system
- Orvana (1995-1998) reported bonanza gold grades in Pennants drill holes, including
  - 1.7m @ 429.78g/t gold in MD53
  - 3.8m @ 56.41g/t gold in MD60
  - 4.6m @ 25.63g/t gold in MD1 Visible Gold
  - 9.2m @ 18.36g/t gold in MD12
- Historic resource reported at 72,753t @
   21.32g/t gold, partnered with AusJAM
- AusJAM constructed Pennants in 2002, mine development costs reported at USD 7.5M
- Pennants Mine closed after 2-years, due to low gold price and numerous operations issues, reported to have extracted 16,000oz
- USD 7 million paid to the Jamaican government in royalties (or 4.25%)





#### C3 METALS IN JAMAICA: A New & Emerging District

#### 16 Porphyry & 40 Epithermal Targets Identified Over 30km Strike



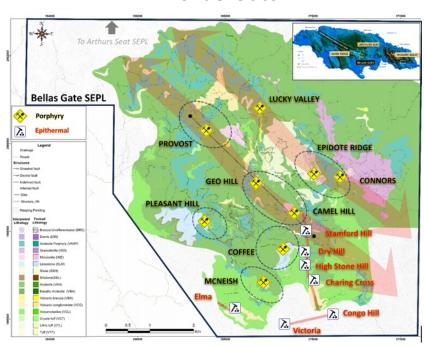
#### CADIA AND BELLAS GATE COMPARABLE

Thick Volcanic Package Intruded by Multiple Porphyry Intrusive Complexes

#### Cadia

# Ridgeway Big Cadia Little Cadia Cadia Hill Cadia East N. Mine N. O. 1 km

#### **Bellas Gate**



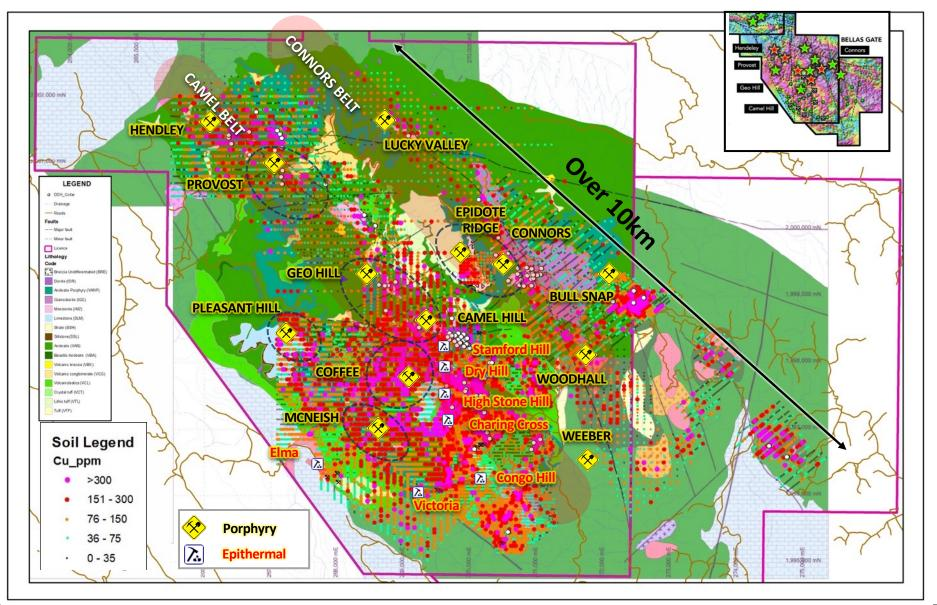
#### **Multiple Porphyry Centres Over Intrusive Complexes**

- New South Wales, Australia
- Owned by Newcrest largest gold producer in Australia
- Significant discoveries made in early 1990s led to mine development
- Combination open pit / underground operation
- 30+ year mine life producing 560-620koz of gold and 95 115kt copper (2023 guidance)<sup>1</sup>
- 2022: 561koz gold and 85kt of copper produced at AISC of (\$124/oz) for FCF of \$613M<sup>1</sup>

<sup>1</sup> Source: Newcrest 2022 Annual Report

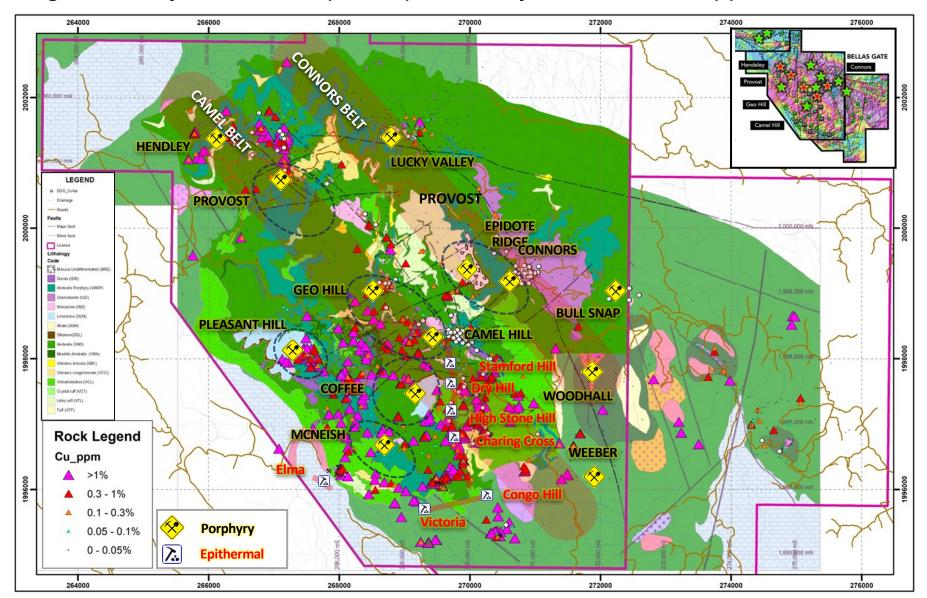
#### BELLAS GATE MULTI-KILOMETRE SCALE COPPER IN SOIL ANOMALY

Multi-Element Geochemistry (Cu-Au-Se-Mo) Confirms Multiple Porphyry



#### EXTENSIVE REMAPPING AND SAMPLING PROGRAM

Large Quantity of Rock Chip Samples Assayed Over 1% Copper




## STRETCHING OUR EXPLORATION DOLLARS THROUGH SMART INVESTMENTS

#### **Smart Investment:**

C3 Metal's All-In Drilling Cost Advantage
To Date:





C3 Metals' owned rig costs are 15 – 50% of the all-in drilling cost of average contract drilling

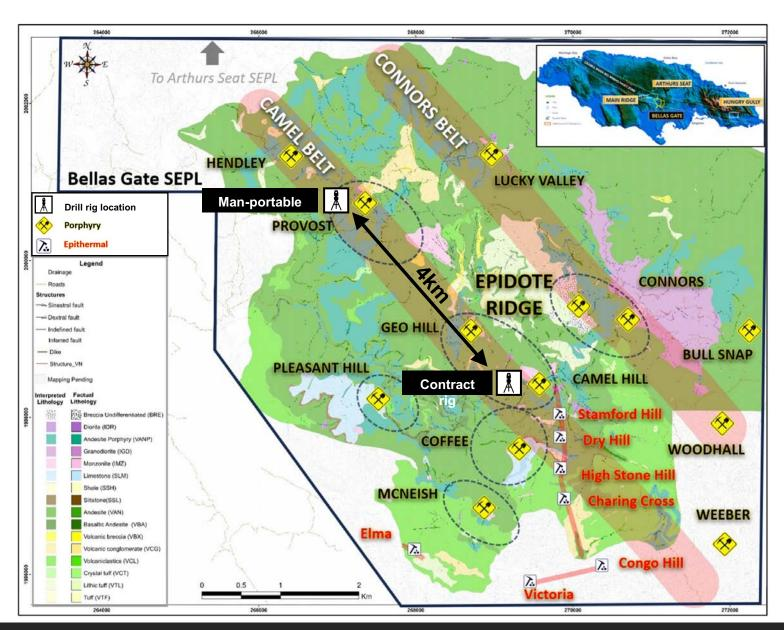
per metre

#### C3 Metals Stretches its Investor's Dollars!

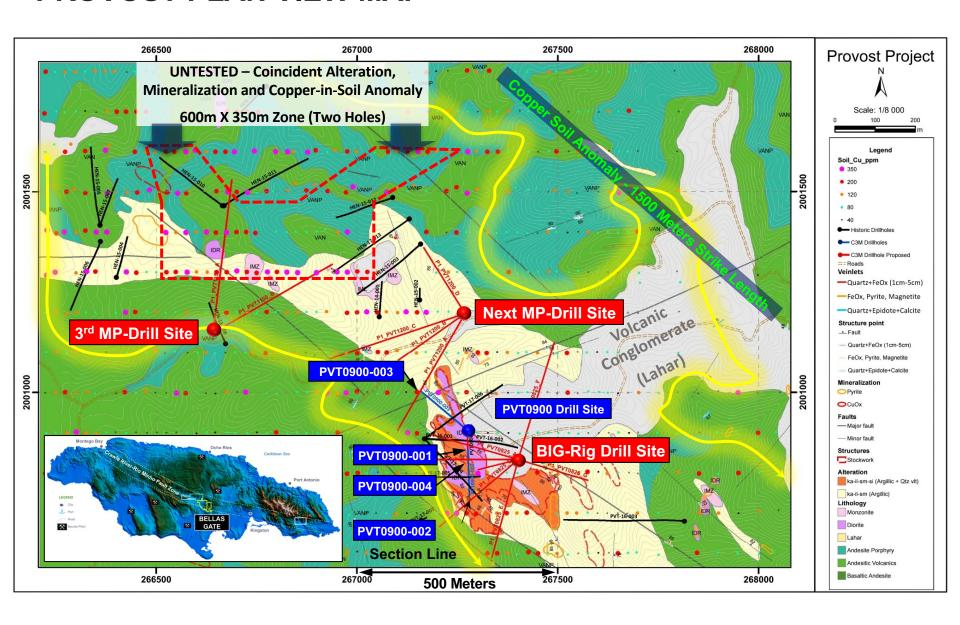
per metre

per metre

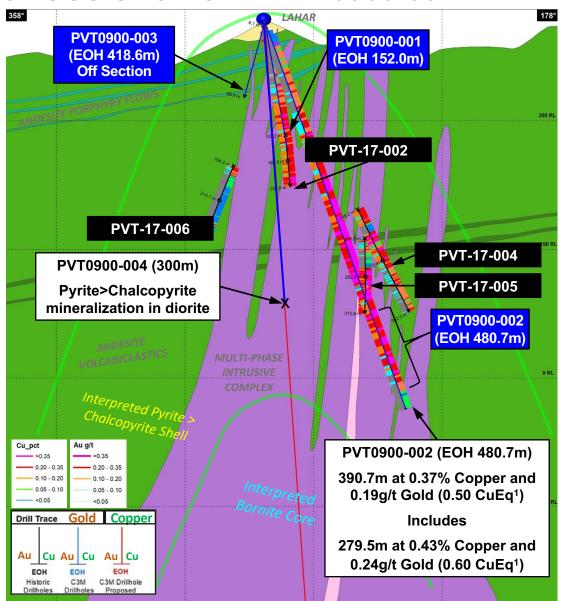
#### **ACTIVELY DRILLING WITH TWO RIGS**



#### PROVOST PLAN VIEW MAP



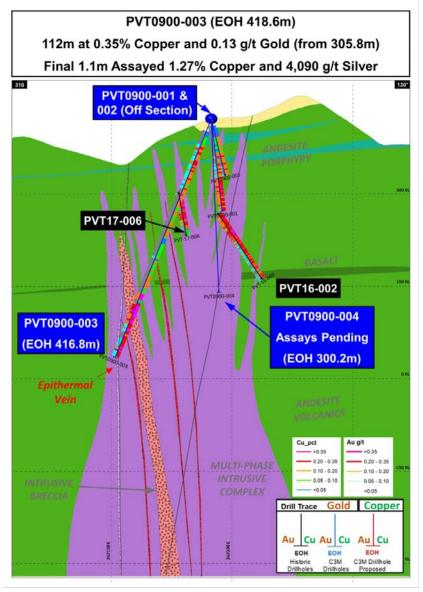
#### PROVOST CROSS SECTION – PVT0900-002



<sup>1</sup> Copper equivalent (CuEq) calculation is for reporting purposes only and was determined based on CuEq (%) = Cu (%) + ((0.7079 × Au g/t) under metal price assumptions of Copper - US\$3.00/lb., Cold - US\$1,800/oz. As the Bellas Gate project is an early-stage exploration project and there is insufficient metallurgical data to allow for estimated on allow for estimated based on multiple comparable porphyry-style copper-gold deposits (Alumbrera, Batu Hijau, Fish Lake, Mt Milligan, El Pachon, Agua Rica, Cerro Cassle and Skouries) which averaged sold in averaged sold in the report of the reporting of the composited to two and maximum three metric lengths.




#### PROVOST CROSS SECTION – PVT0900-003



#### What We Have Learned At Provost

- ✓ Both andesite (green) and diorite (purple)
  units are mineralized
- √ Higher grades in diorite (purple)
- Epithermal veins overprint the porphyry mineralization
- ✓ Epithermal veins significantly increase the copper and precious metals grade (gold and/or silver) within the porphyry
- ✓ Multi-pulse system confirmed



PVT0900-002 - 3.0m sample assayed 0.86% copper and 0.53 g/t gold (1.24% CuEq¹)

1 Copper equivalent (CuEq) calculation is for reporting purposes only and was determined based on CuEq (%) = Cu (%) + ((0.7079 × Au g/t) under metal price assumptions of Copper - U\$\$3.00/lb, Gold - U\$\$1,800/oz. As the Bellas Gate project is an early-stage exploration project and there is insufficient metallurgical data to allow for estimation of recoveries, porphyry copper-gold recoveries are estimated based on multiple comparable porphyry-style copper-gold deposits (Alumbrera, Batu Hijau, Fish Lake, Mt Milligan, El Pachon, Aqua Rica, Cerro Cassle and Skouries) which averaged 90% recovery for copper and 73% for gold. A nominal cut-off of 0.2% CuEq is used for the reporting of potentially significant intercepts and higher-grade cut-offs are 0.4% CuEq. Maximum contiguous dilution within each intercept is 10m for 0.2% and 0.4% CuEq. Samples have been composited to two and maximum three metre lengths.

#### **CASE STUDY: NEWMONT ACQUISITION OF GT GOLD in 2021**

#### Newmont acquired GT Gold for similar copper grades

Purchase Price	\$311M USD (\$418M CAD)
Indicated	298.0 Mt at 0.28% Cu and 0.36 g/t Au (0.53% CuEq²)
Inferred	542.8 Mt at 0.25% Cu and 0.31 g/t Au (0.47% CuEq²)

## C3 Metals' CuEq<sup>2</sup> grades in recent drilling are in line with the average grade of current operating mines

Operating mines currently have an average grade of 0.53% while copper projects under development have an average grade of 0.39%.

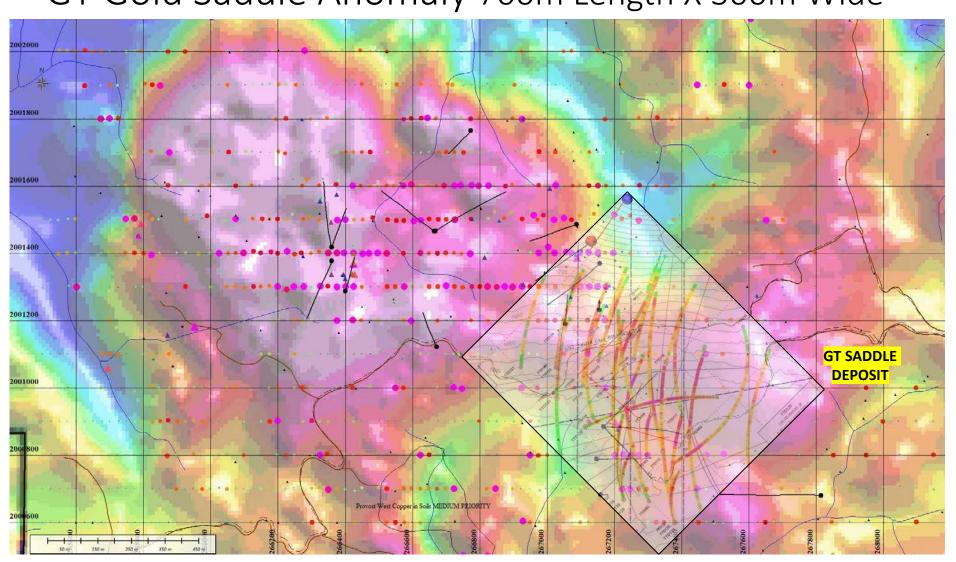
## C3 Metals is Current Expanding Tonnes in Jamaica at Grades In-line with Current Operating Mines

<sup>&</sup>lt;sup>1</sup> Source: MINING.com

<sup>&</sup>lt;sup>2</sup> Copper equivalent (CuEq) calculation is for reporting purposes only and was determined based on CuEq (%) = Cu (%) + ((0.7079 × Au g/t) under metal price assumptions of Copper - US\$3.00/lb, Gold - US\$1,800/oz. As the Bellas Gate project is an early-stage exploration project and there is insufficient metallurgical data to allow for estimation of recoveries, porphyry copper-gold recoveries are estimated based on multiple comparable porphyry-style copper-gold deposits (Alumbrera, Batu Hijau, Fish Lake, Mt Milligan, El Pachon, Agua Rica, Cerro Cassle and Skouries) which averaged 90% recovery for copper and 73% for gold.

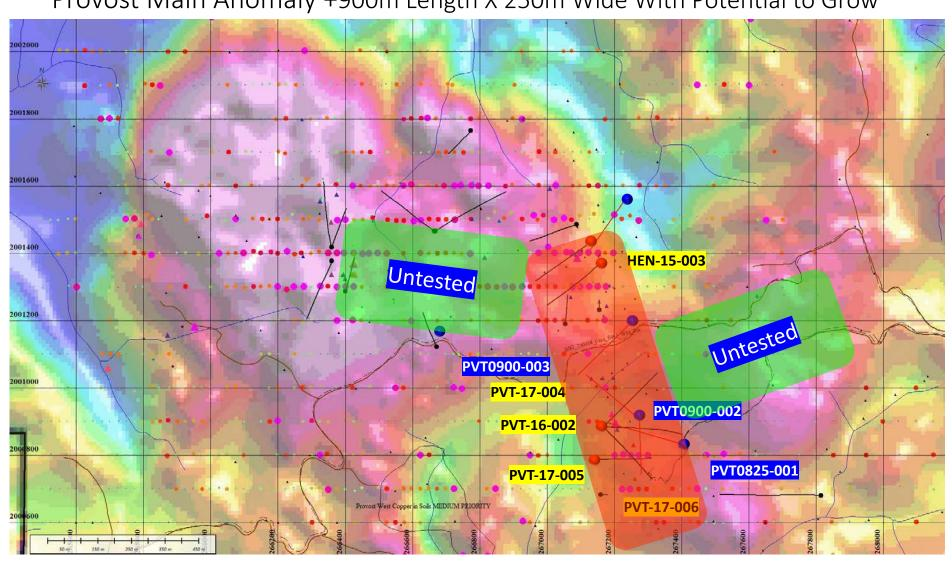
#### **GT Gold Saddle Deposit Overlain on Provost Anomaly**

GT Gold Saddle Anomaly 700m Length X 300m Wide

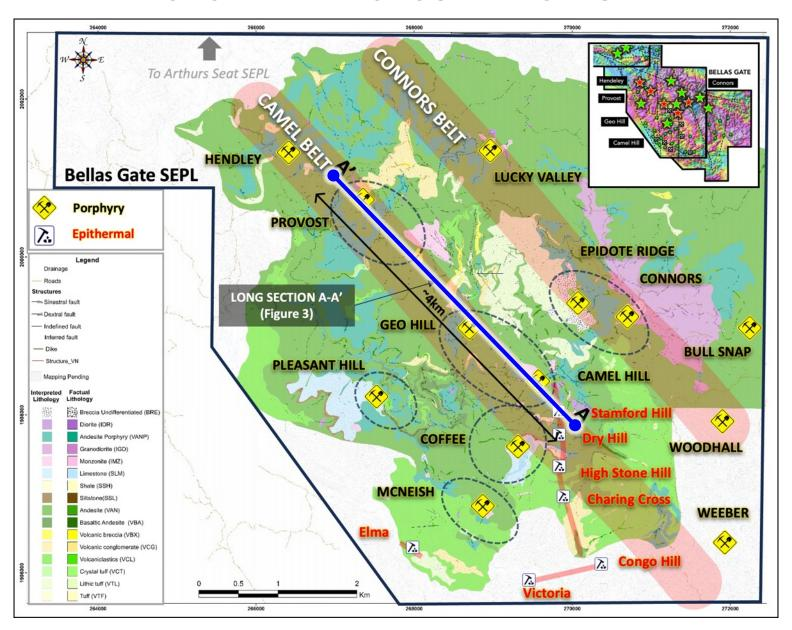


#### PROVOST GRADE AND TONNAGE POTENTIAL

Provost Main Anomaly +900m Length X 250m Wide With Potential to Grow



#### **CAMEL HILL - GEO HILL - PROVOST TARGETS**



#### OVER 4KM TREND WITH LIMITED SHALLOW DRILLING

#### **CAMEL HILL PROSPECT**

- ✓ Best Drill Assay CAM92-01, Weighted Avg
  - 236.2m @ 0.44% Cu and 0.20g/t Au
- ✓ Copper in Soil Anomaly 1400m X 600m
- ✓ Most Historical Drilling Done in BQ Core Size
- √ 75% of Holes Terminated in Mineralization

#### **GEO HILL PROSPECT**

- ✓ Best Drill Assay GEO92-01, Weighted Avg
  - 158.2m @ 0.32% Cu and 0.15/t Au
- ✓ Copper in Soil Anomaly 900m X 500m
- ✓ Only 5 Drill Holes and 2 Holes Terminated in Mineralization

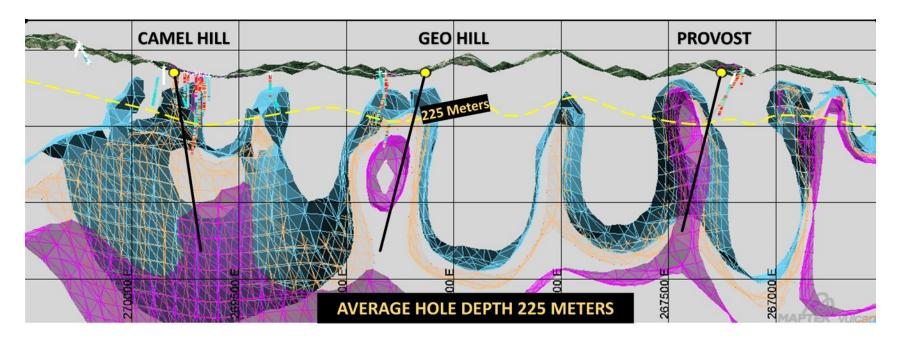
#### PROVOST PROSPECT

- ✓ Best Drill Assay PVT-16-002, Weighted Avg
  - 292m @ 0.30% Cu and 0.14g/t Au
- ✓ Copper in Soil Anomaly 700m X 600m
- ✓ Well Developed Argillic Alteration Zone and Only 9 Drill Holes

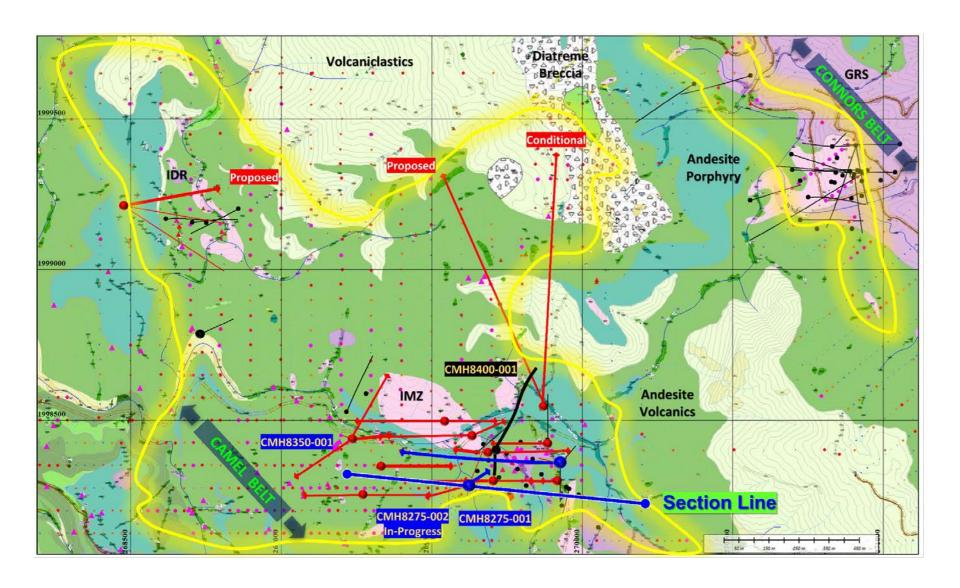
Project	Total	Total	Average
ID	Meters	Holes	Depth
Camel Hill	6,828	31	220

Project	Total	Total	<b>Average</b>
ID	Meters	Holes	Depth
Geo Hill	1.631	5	326

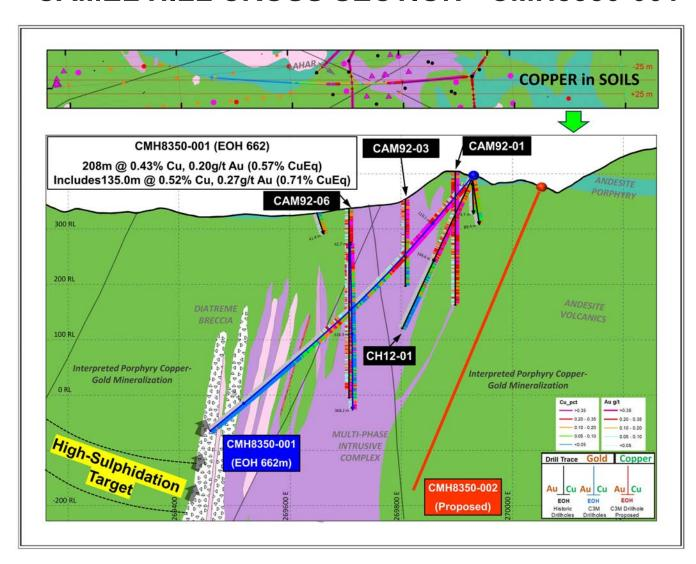
Project	Total	<b>Total</b>	Average
ID	Meters	Holes	Depth
Provost	2,529	9	280



#### **CAMEL HILL PLAN MAP VIEW**



#### **CAMEL HILL CROSS SECTION - CMH8350-001**



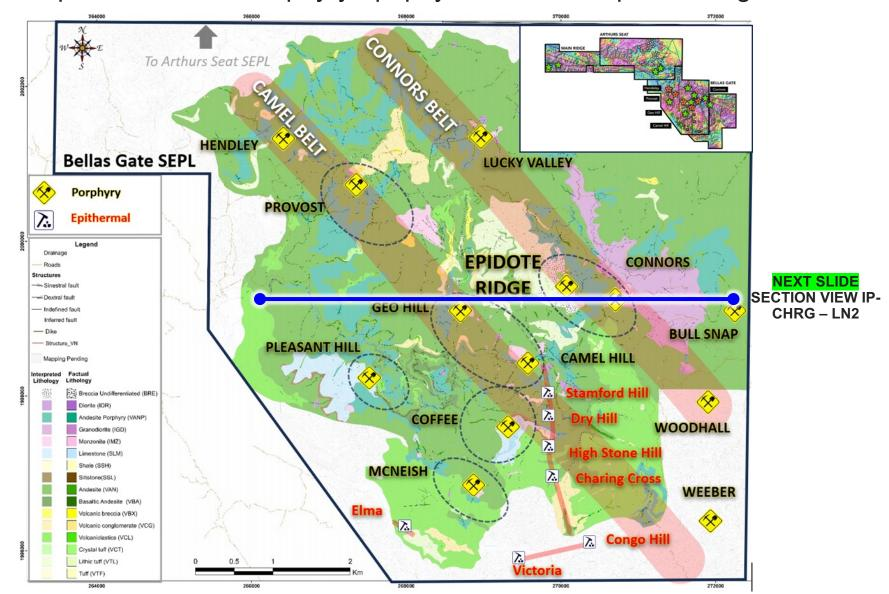
## What We Have Learned At Camel Hill

- ✓ Both andesite (green) and diorite (purple) units are mineralized
- ✓ Higher grades in andesite (green) near surface due to interpreted hypogene enrichment
- ✓ Epithermal veins overprint the porphyry mineralization
- Multi-pulse system confirmed
- Multiple pyrite shells

¹ Copper equivalent (CuEq) calculation is for reporting purposes only and was determined based on CuEq (%) = Cu (%) + ((0.7079 × Au g/t) under metal price assumptions of Copper - U\$\$3.00/lb, Gold - U\$\$1,800/oz. As the Bellas Gate project is an early-stage exploration project and there is insufficient metallurgical data to allow for estimation of recoveries, prophyry copper-gold recoveries are estimated based on multiple comparable porphyry-style copper-gold deposits (Alumbrera, Batu Hijau, Fish Lake, Mt Milligan, El Pachon, Aqua Rica, Cerro Cassle and Skouries) which averaged 90% recovery for copper and 73% for gold. A nominal cut-off of 0.2% CuEq is used for the reporting of potentially significant interpade cut-offs and 0.4% CuEq. Samples have no composited to two and maximum tree meter lengths.

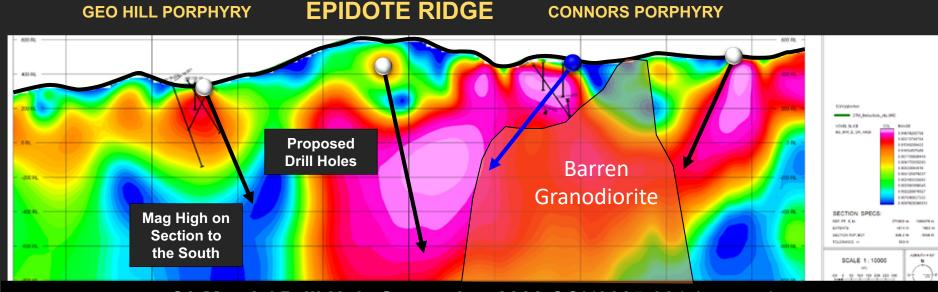
#### BELOW EPIDOTE RIDGE IS POTENTIAL SOURCE

Multiple Mineralized Porphyry Apophyses Encircle Epidote Ridge

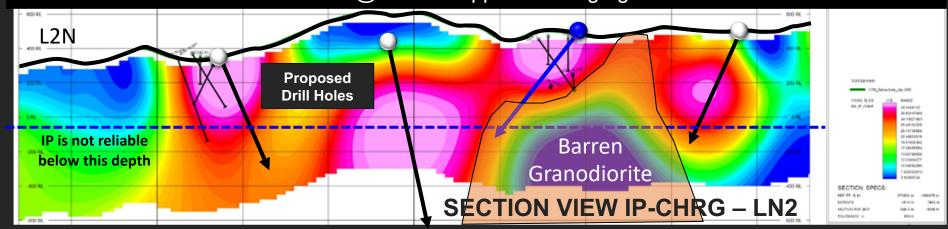


#### **EPIDOTE RIDGE - GEO HILL - CONNORS CONNECTION**

Mag and IP Converge with Depth, Interpreted Bornite-Core



C3 Metals' Drill Hole September 2022 CON9325-001 Assayed 309m @ 0.44% copper & 0.33 g/t gold

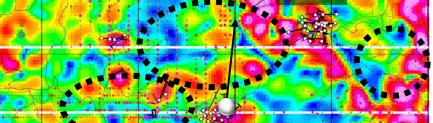


#### MULTIPLE KNOWN PORPHYRIES MAY CONVERGE AT DEPTH

All Drilling Currently Relatively Shallow

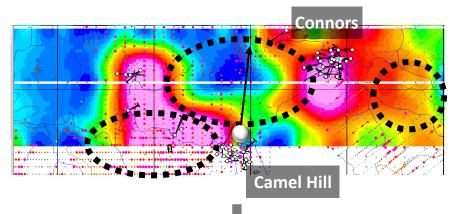
#### **MAGNETIC VECTOR INVERSION -100m**





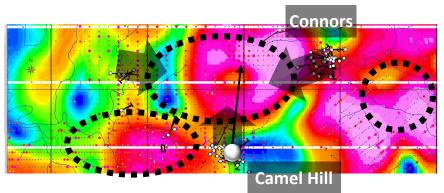
Camel Hill

**IP CHARGEABILITY -100m** 

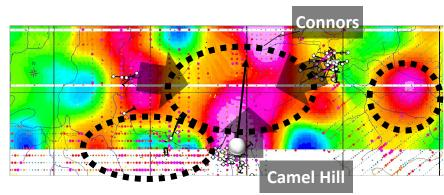


**Anomalies Converge at Depth Below Epidote Ridge** 

#### **MAGNETIC VECTOR INVERSION -400m**




#### **IP CHARGEABILITY -400m**

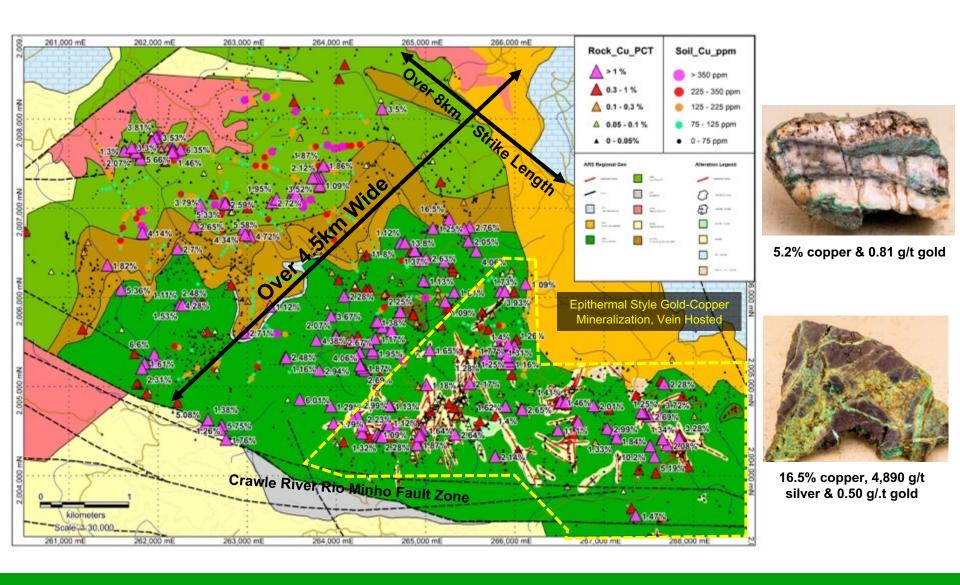


#### C3 METALS IN JAMAICA: A New & Emerging District

#### 16 Porphyry & 40 Epithermal Targets Identified Over 30km Strike



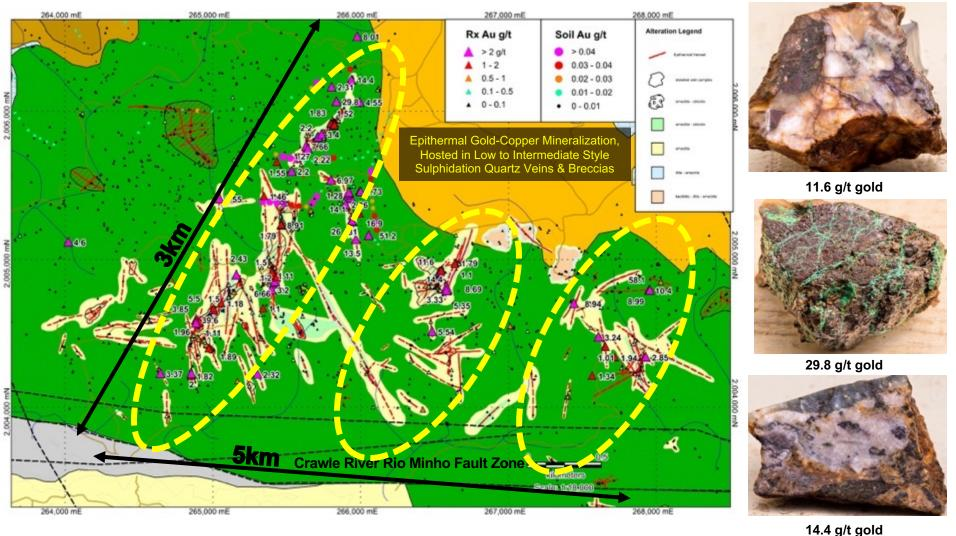
#### **ARTHURS SEAT DISCOVERY - 2022**



#### Discovered 8.0km by 4.5km Copper-Gold Zone

#### **ARTHURS SEAT - EPITHERMAL VEIN SWARM**

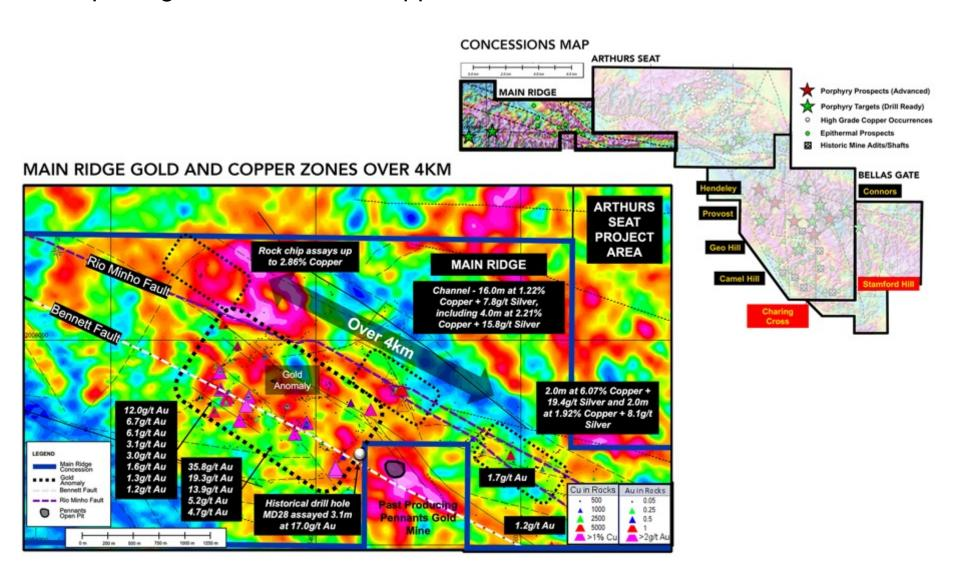
5km by 3km Area



#### Discovered 5km by 3km Epithermal Vein Swarm

#### MINERALIZATION EXTENDS BEYOND PENNANTS MINE

Multiple High-Grade Gold & Copper Zones Field Confirmed



#### C3 METALS IN JAMAICA: SUMMARY

- Secured over 20,000 hectares of prospective copper-gold exploration licenses in an under-explored, mining-friendly jurisdiction
- Have identified 16 porphyry and 40 epithermal prospects
- Actively drilling at Bellas Gate with two drill rigs
- 8,500m program underway
- Anticipate steady flow of assay results through into 2024
- Direct drilling cost to date: ~CAD\$40/m with company-owned rig

## C3 Metals

# Focused on creating substantive value through the discovery and development of LARGE COPPER-GOLD DEPOSITS





#### **PERU: A Copper Legacy**



2nd

Largest
Worldwide
Copper Producer



11%

of Global Copper Production



10%

of Peru's GDP



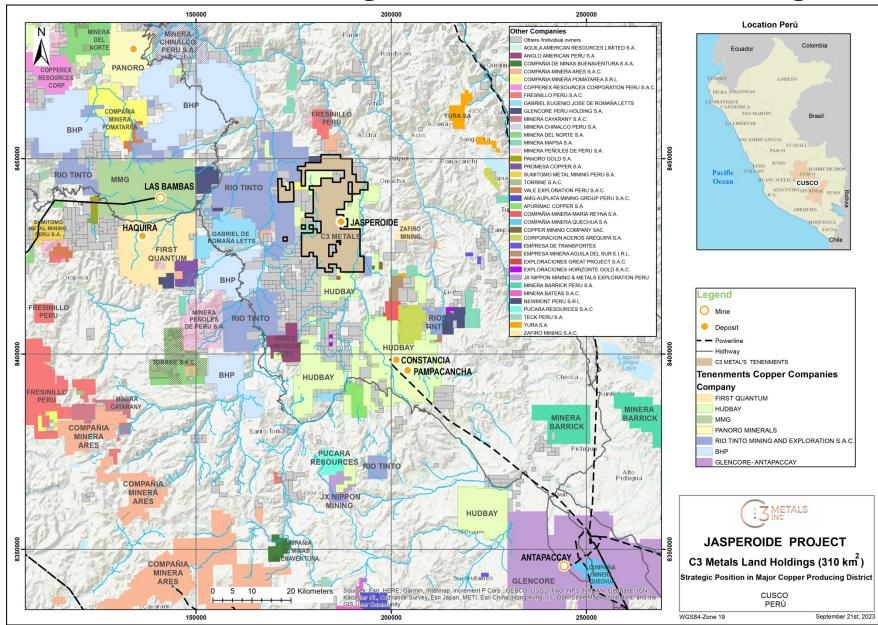
2.2M

metric tonnes produced in 2022

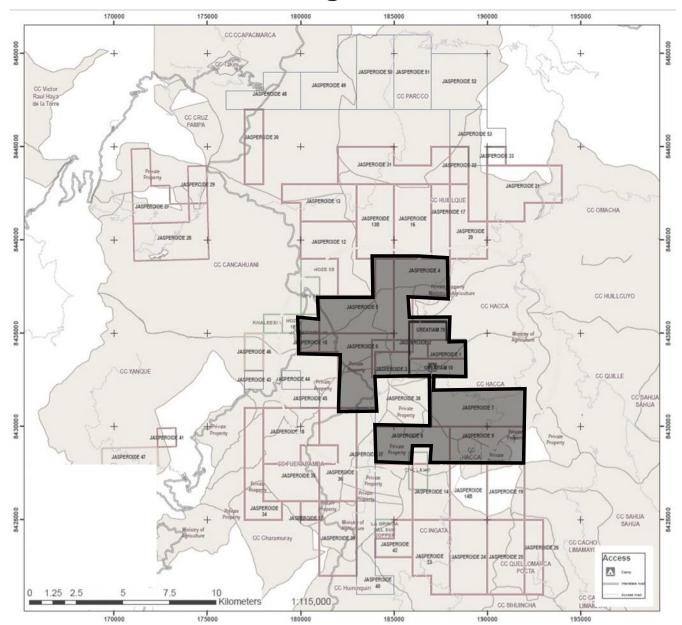
### **Rich Mining History**

- History of copper mining dating back thousands of years.
- Attracts significant investments from international mining companies due to the country's favorable geology and mining-friendly policies.
- Cerro Verde Mine one of the largest copper mines in the world in operation since the 1970s.
- Continues to thrive with ongoing exploration projects and the discovery of new copper deposits

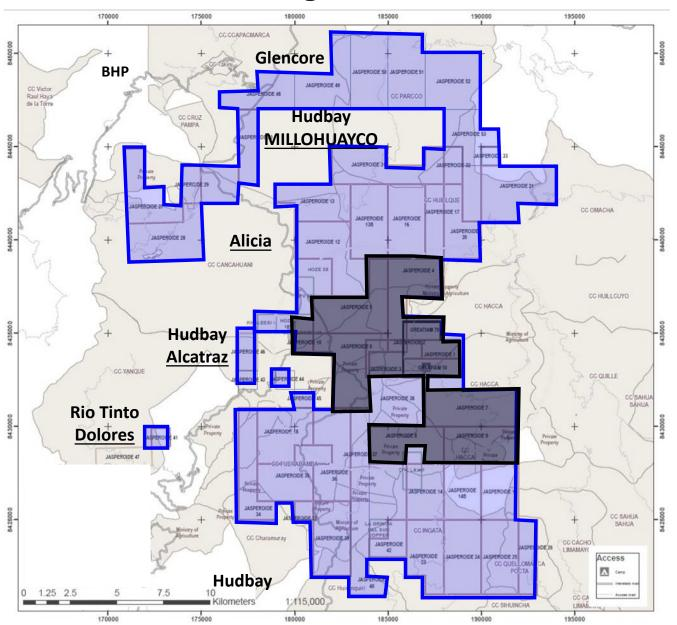
#### C3 Metals in PERU: Strategic 30,000-Hectare Land Package



#### C3 Metals in PERU: Land Package in 2021



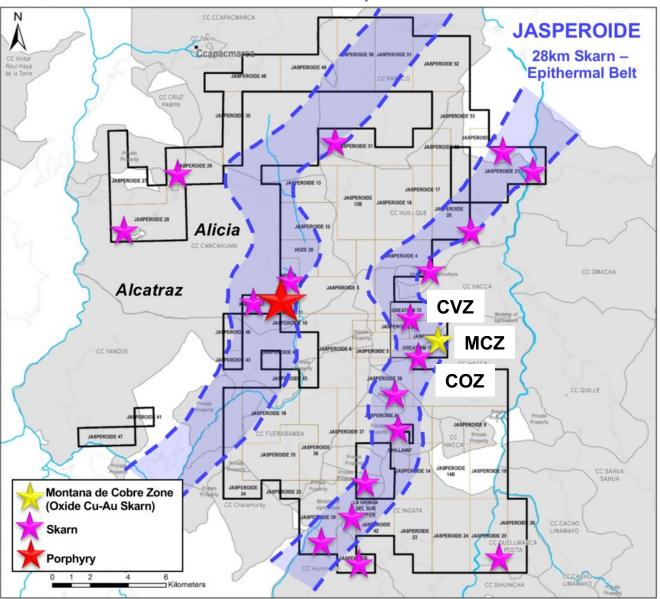
#### C3 Metals in Peru: Land Package increased 426% in Two Years



# DISTRICT SCALE PORPHYRY/SKARN POTENTIAL

KHALEESI Porphyry – Skarn-Epithermal Belt

Two Parallel, Copper and Gold Mineralized Belts



#### MAIDEN RESOURCE - Montaña de Cobre Zone

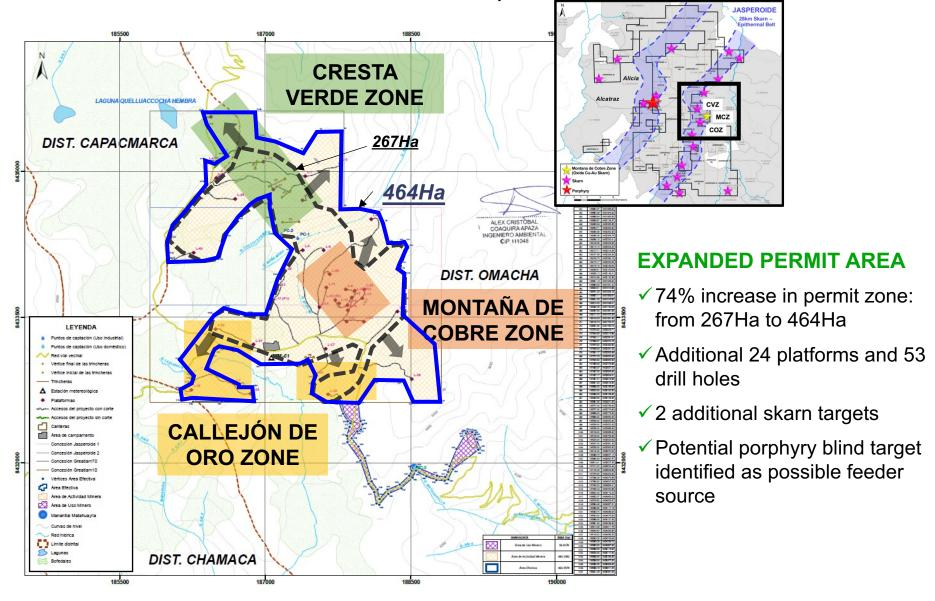
Mineral Resource Category	Tonnes (Kt)	Copper Grade (%)	Gold Grade (g/t)	Contained Copper (M lbs)	Contained Gold (K oz)	Total Tonnes in Conceptual Pit
Measured	28,636	0.60	0.24	380.0	218.2	
Indicated	23,304	0.37	0.15	189.1	108.6	
Measured & Indicated	51,940	0.50	0.20	569.1	326.8	97,057
Inferred	4,005	0.32	0.11	28.3	14.6	

#### Notes:

- 1. The Mineral Resource estimate has an effective date of 1 May 2023 and the estimate was prepared using the definitions in CIM Definition Standards (10 May 2014).
- 2. The CCPS used to calculate the Mineral Resource estimate uses a copper price of \$3.75/lb, a copper recovery of 75%, an open pit mining unit cost of \$2.35/t, processing costs of \$4.66/t and G&A cost of \$1.37/t. The breakeven cut-off grade using these parameters is 0.14% copper.
- 3. Mineral Resources are reported in relation to a CCPS in order to demonstrate reasonable prospects for eventual economic extraction, as required by the definition of Mineral Resource in NI 43-101; mineralization lying outside of the pit shell is excluded from the Mineral Resource. Potential revenue from gold was not considered for the development of the constraining pit shell; the Mineral Resource estimate is not dependent on recovering gold.
- 4. The quantity and grade of reported Inferred Mineral Resources in this estimate are uncertain in nature and there has been insufficient exploration to define these Inferred Mineral Resources as Indicated or Measured Mineral Resources.
- 5. All figures are rounded to reflect the relative accuracy of the estimate and therefore numbers may not appear to add precisely.
- 6. Mineral Resources that are not Mineral Reserves do not have demonstrated economic viability.
- 7. The Mineral Resource estimate is prepared by IMC of Tucson, AZ, under the direction of Michael G. Hester, FAusIMM, a Qualified Person.

#### MODIFIED DRILL PERMIT APPROVED SEPTEMBER 2023

74% increase in area and additional 24 platforms and 53 Drill Holes



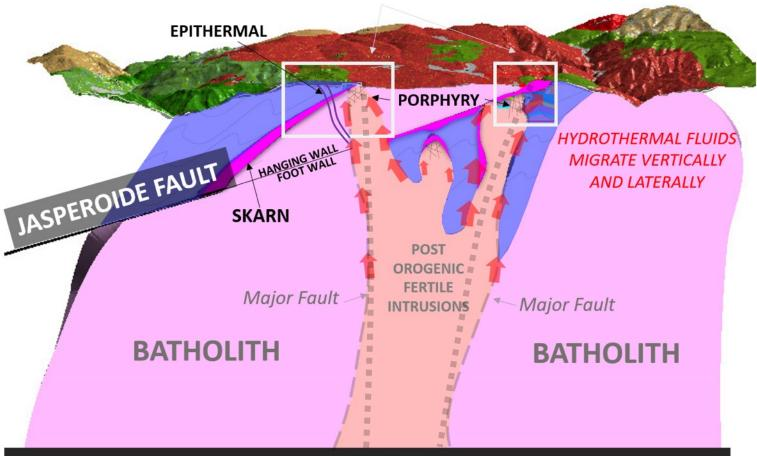
#### **INTRUSIONS EXPLOIT "DEEP SEATED" FAULTS**

Parallel Porphyry, Skarn & Epithermal Mineralized Belts

#### **KHALEESI BELT**

#### **JASPEROIDE BELT**

**NESTED & NEAR SURFACE COPPER-GOLD PORPHYRY, SKARN & EPITHERMAL DEPOSITS** 



Copper and Gold-Rich Hydrothermal Fluids "Punch Through" or "Migrate" along the Jasperoide Thrust Faults, Two Systems Appear Spatially Associated

#### IS MAGNETITE ALTERATION IMPORTANT?

Estimated +1 Billion Tonnes of Magnetite Skarn Over 28km Trend

#### **Grasberg – +10BT of Copper-Gold Mineralization**



Est. +2BT Hydrothermal Magnetite
One of largest copper-gold Porphyry / Skarn reserves
Multiple Porphyries and Skarns over 10km Trend

# Grasberg Open Pit 1 km Grasberg Block Cave Kucing Liar Big Gossan To Ridge Camp Porta

**Jasperoide & Khaleesi Copper-Gold Belts** 



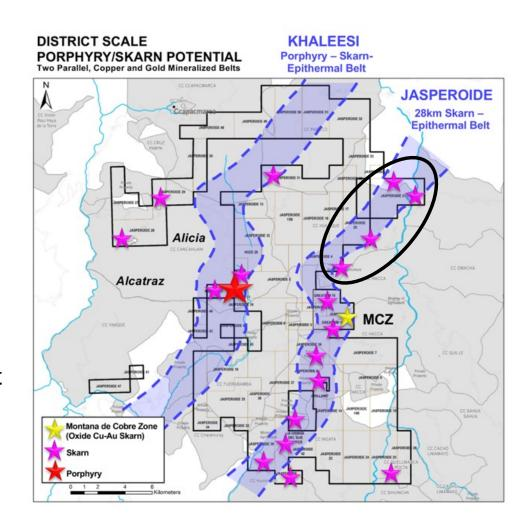
Est. +1BT Hydrothermal Magnetite Two Parallel Skarn & Porphyry Belts, Multiple Porphyries and Skarns over 28km Trend



#### **NORTHERN JASPEROIDE BELT:**

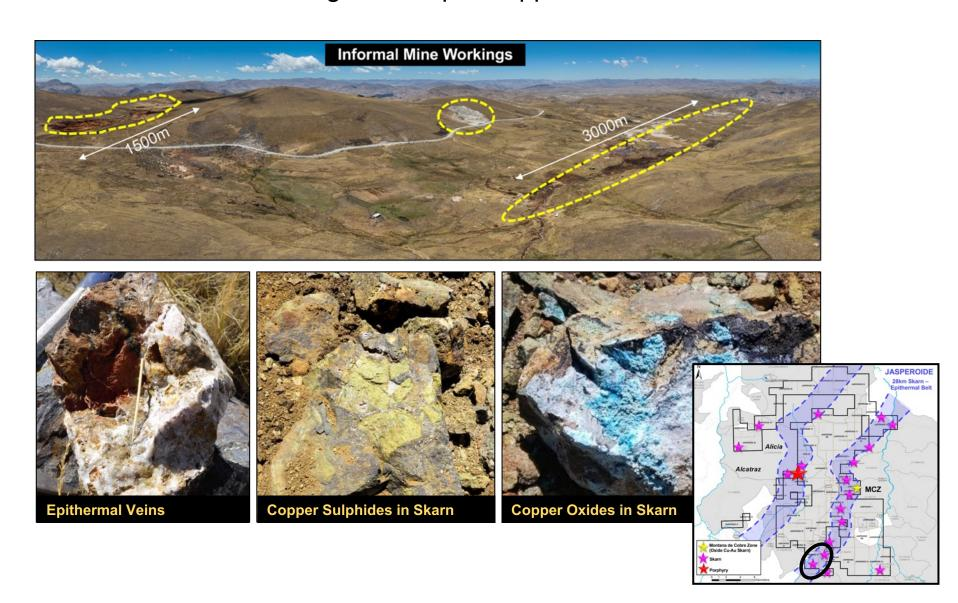
#### Big Tonnage is Known but Not Explored For Copper

- 632M tonnes of mineralized material identified in northern Jasperoide Belt
- Indicated 55.6Mt at 46.75% Fe; cut-off 20.0% Fe (Orcopura)
- Inferred 576.4 Mt at 43.44% Fe; cut-off 13.4% Fe (Orcopura, Huillque, Bob1 and Aurora)
- Never explored for copper, but reports indicate copper is present




#### **SOUTHERN JASPEROIDE BELT:**

Extensive Informal Mining on Multiple Copper-Gold Skarn Bodies



#### KHALEESI PROJECT

Skarn, Epithermal and Porphyry Mineralization at Surface



#### C3 METALS IN PERU: SUMMARY

- Secured over 30,000 hectares in a strategic, world-class copper jurisdiction
- Maiden Resource reported May 23, 2023 on 1st of numerous targets
- Identified two parallel copper-gold, skarn-porphyry belts within C3 concession package: Jasperoide & Khaleesi Belts
- Identified 13 targets along the Jasperoide belt
- Outcropping porphyry, skarn and epithermal mineralization on Khaleesi Belt
- Have only systematically drill tested first target along the two belts
- Preliminary metallurgical test work underway on MCZ material
- Expanding existing drill permit area by 74% and continue to focus on drill permits for other targets

#### C3 METALS: Land Packages Put Together. Time to DRILL!

#### Current market cap of ~C\$50M



Drilling into confirmed porphyries in Jamaica has commenced



Jamaica: At least 16 porphyry and 40 epithermal targets over 30km strike extent



Maiden resource in Peru underpins value and protects downside



Peru offers exposure to large, strategic concession package in world-class, copper-gold district



#### Over 20,000 hectares in a Jurisdiction with...

#### THE RIGHT RECIPE FOR SUCCESS











- ✓ Stable, democratic government
  - Multi-party system
  - Elections every five years
- Mining is the second largest industry
- Over 150 open pit mines today
- √ 70+ year mining history
- Mining law in place and followed for over 75+ years

- English speaking
- Supportive local communities
- Multi-kilometre copper-gold trend with copper in:
  - soil
  - rock chip samples
  - limited pre-2022 drilling
  - drilling 2022 and 2023