

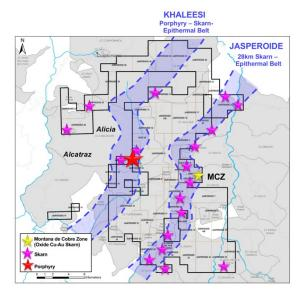
Corporate Presentation February 2024

FORWARD-LOOKING STATEMENT

- Forward-Looking Statement This presentation contains certain statements that may constitute forward-looking information under applicable securities laws. All statements, other than those of historical fact, which address activities, events, outcomes, results, developments, performance or achievements that C3 Metals anticipates or expects may or will occur in the future (in whole or in part) should be considered forward-looking information. In some cases, forward-looking information is identified by the use of terms and phrases such as "anticipate", "believe", "could", "estimate", "expect", "intend", "may", "plan", "predict", "project", "will", "would", and similar terms and phrases, including references to assumptions. Such information may involve, but is not limited to, comments with respect to strategies, expectations, planned operations or future actions. These forward-looking statements are based on currently available competitive, financial and economic data and operating plans as of the date of this presentation but are subject to known and unknown risks, uncertainties and other factors that may cause actual results, performance or achievements or industry results to be materially different from those expressed or implied by such forward-looking information. Such factors are based on information currently available to C3 Metals, including information obtained from third-party industry analysts and other third-party sources, and are based on management's current expectations regarding future growth, results of operations, future capital (including the amount, nature and sources of funding thereof) and expenditures. The forward-looking information contained in this presentation is expressly qualified by this cautionary statement
- A number of risks, uncertainties and other factors could cause actual results to differ materially from the results discussed in the forward-looking information, including, but not limited to, the following: risks associated with reliance on key personnel; financial health of C3 Metals' and its related cash flows; general industry and market conditions and growth rates; failure to realize anticipated benefits of acquisitions and monetization opportunities; legislative and regulatory developments; reliance on major customers; general economic conditions and levels of economic activity including interest rate and currency exchange rate fluctuation; current global financial conditions; failure to realize on growth initiatives; financing risks; degree of competition in the industry; risks associated with the development of projects; changes in employee relations; control of costs and expenses including inability to repay maturing debt and to fund capital expenditures and future acquisitions and dependence on information systems and technology; retaining main customers risk.
- Forward-looking information reflects C3 Metals' current beliefs and is based on information currently available to C3 Metals and on assumptions it believes to be reasonable. In some instances, material factors or assumptions are discussed in this presentation in connection with statements containing forward-looking information. Such material factors and assumptions include, but are not limited to: the Company's ability to execute on its business plan; the continued success of business development activities; new assets or projects will continue to be added to the Company's portfolio. The forward-looking information is made as of the date of this presentation and C3 Metals assumes no obligation to update or revise such information to reflect new events or circumstances, except as may be required by applicable law. Because of the risks, uncertainties and assumptions contained herein, prospective investors should not read forward-looking information as guarantees of future performance or results and should not place undue reliance on forward-looking information. Nothing in this presentation is, or should be relied upon as, a promise or representation as to the future.
- There is no warranty or guarantee given by any person as to any forecast or financial outlook contained herein. In addition, such forecasts and financial outlooks reflect various assumptions by C3 Metals. Although C3 Metals believes these assumptions to be reasonable, C3 Metals can give no assurance that such assumptions will prove to be correct and readers are cautioned that such assumptions may prove to be incorrect. The actual results achieved will vary from the forecast or financial outlook results and the variations may be material. There is no guarantee that any forecasts or financial outlooks will be achieved in whole or in part. To the extent any forward-looking statements contain forecasts or financial outlooks, such information is being provided solely to enable a reader to assess C3 Metals' financial condition and its operational history and experience in the resource exploration industry. Readers are cautioned that this information may be not appropriate for any other purpose, including investment decisions.
- Industry and other statistical data presented in this presentation, except where otherwise noted, have been compiled from sources and participants which, although not
 independently verified by C3 Metals, are considered by C3 Metals to be reliable sources of information. References in this presentation to research reports or to articles and
 publications should be not construed as depicting the complete findings of the entire referenced report or article.
- Data for the Jasperoide Project was retrieved from Hochschild Mining's database and internal reports. Hochschild was operator on the Jasperoide project from 2011 to 2012 and completed 2 drill Programs. C3 Metals had access to the entire drill database and was confident that the reporting of the information was to industry standard practice. The Company has not completed sufficient work to verify all the historic information on the Jasperoide Project.
- The Qualified Person responsible for the technical information in this presentation is Stephen Hughes P. Geo., C3 Metals' Vice President Exploration, who has approved the technical information included herein. Any reference to historical estimates and resources should not be relied upon. These are not current and a Q.P. has not done sufficient work to classify these historical estimate and C3 Metals Inc. is not treating the historical estimate as a current resource estimate.

A SIMPLE VALUE PROPOSITION AT ~C\$40M MARKET CAP

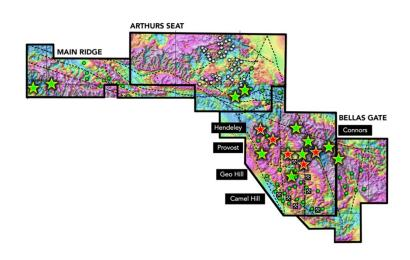
PERUProtected Downside



- Maiden resource justifies current valuation¹:
 - M&I Mineral Resources 51.9 Mt at 0.50% Cu and 0.20 g/t Au for 569.1M lbs. of Cu and 326,800 oz. Au.
 - Measured 28.6Mt at 0.60% Cu, 0.24 g/t gold for 380.0M lbs. Cu and 218,200 oz. Au.
 - Indicated 23.3Mt at 0.37% Cu, 0.15 g/t gold for 189.1M lbs. Cu and 108,600 oz. Au.
 - Inferred 4.0Mt at 0.32% Cu, 0.11 g/t gold for 28.3M lbs. Cu and 14,600 oz. Au.

JAMAICA

Near-term Momentum Driver

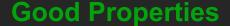


- Current drill program in Jamaica will provide steady news flow of assay results beginning September 2023
- Limited to no value in stock today for Jamaican portfolio

^{1 &}quot;JASPEROIDE COPPER-GOLD PROJECT CUSCO REGION, PERU NI 43-101 TECHNICAL REPORT MINERAL RESOURCE ESTIMATE" (July 5, 2023)

C3 METALS: Investment Opportunity

Good Properties attract Good People and Good People attract Necessary Capital





Two Copper-Gold
District-Scale Property
Positions

Good People



Right People In Place to Unlock Value

Necessary Capital



Foundation in Place to Unlock Value

Poised for Discovery

C3 METALS' BOARD & SENIOR MANAGEMENT

Serial Resource Industry Value Creators



DAN SYMONSPresident & CEO, Director

- +15 years of mining industry experience in business development, corporate development and investor relations
- Argonaut Gold, Romarco Minerals and Renmark Financial



TONY MANINI BSc (Hons), FAusIMM, FSEG Chairman

- +30 years in exploration, mine development, mine operations, corporate and capital markets
- Rio Tinto, Oxiana, Co-founder EMR Capital



ZIMI MEKA B.Eng (Mech) Hons, FAusIMM, MAICD, FIEAust Independent Director

- +25 years experience in the design, construction and operation of processing and infrastructure globally
- Founder, MD and CEO of Ausenco



FERNANDO PICKMANN LLM Independent Director

- Lawyer and partner in Dentons' Lima Peru office.
 Consultant to Peru Government and legal advisor to resource companies
- President, COO and Director of Regulus Resources



YALE SIMPSON BApSc Independent Director

- +30 years experience
- Co-chairman Extorre Gold Mines Ltd bought by Yamana Gold
- Co-Chairman of Exeter Resources bought by Goldcorp/Barrick



KIMBERLY ANN ARNTSON Independent Director

- Founder, CEO and Director of LARG. Corporate development and finance specialist
- Prodigy Gold, M&A \$340M bought by Argonaut Gold



STEPHEN HUGHES BSc (Hons), APGNS, PGO (P.Geo) Vice President Exploration, Director

- +25 years technical and management experience in exploration, development and mine geology
- 12 years Freeport McMoRan Copper & Gold

PROVEN TRACK RECORD OF DISCOVERY & SUCCESS

At all Stages of Exploration and Mining

A Combination of Capital Markets and Technical Expertise

DAN SYMONS

Strategic, Entrepreneurial Leader Driving Growth & Success



- √ 15+ years mining executive
- Stakeholder relations & corporate development leader
- Key role in highly successful junior-mid tier growth companies
- ✓ M&A transactions over \$950M
- ✓ Equity financings over \$650M
- ✓ Debt financings over \$500M

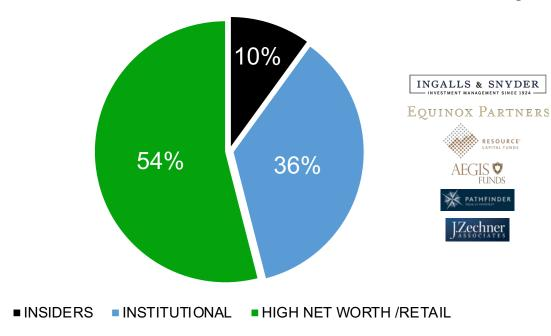
STEVE HUGHES Visionary, Expert

Porphyry Geologist
Unlocking Value
Through Discovery
and Delineation

- +25 years exploration, development & technical leadership
- Extensive experience in: Greenfields,
 Delineation and Feasibility
- Mining expertise in: Large Scale Block Cave, Stope & Open Pit
- Discovery and/or delineation of over 34B lbs. Copper and 47Mozs Gold (14 projects)

SHAREHOLDER BREAKDOWN & ANALYST COVERAGE





Institutions

Ingalls & Snyder Investment Management

Equinox Partners Investment Management

Resource Capital Funds

Aegis Funds

Pathfinder Asset Management

J Zechner & Associates

Analyst Coverage



Beacon Securities
Michael Curran



Paradigm Capital Lauren McConnell

CAPITAL STRUCTURE

Pre-consolidation ¹	← 13:1 →	Post-consolidation ²
--------------------------------	----------	---------------------------------

Shares Outstanding	804.5M	Shares Outstanding	61.9M
Warrants (avg \$0.19)	6.0M	Warrants (avg \$2.47)	0.5M
Options (avg \$0.09)	38.9M	Options (avg \$1.17)	3.0M
Share Price	C\$0.065	Share Price	C\$0.845
Market Cap (Undiluted)	C\$52.3M	Market Cap (Undiluted)	C\$52.3M

¹ At December 18, 2023

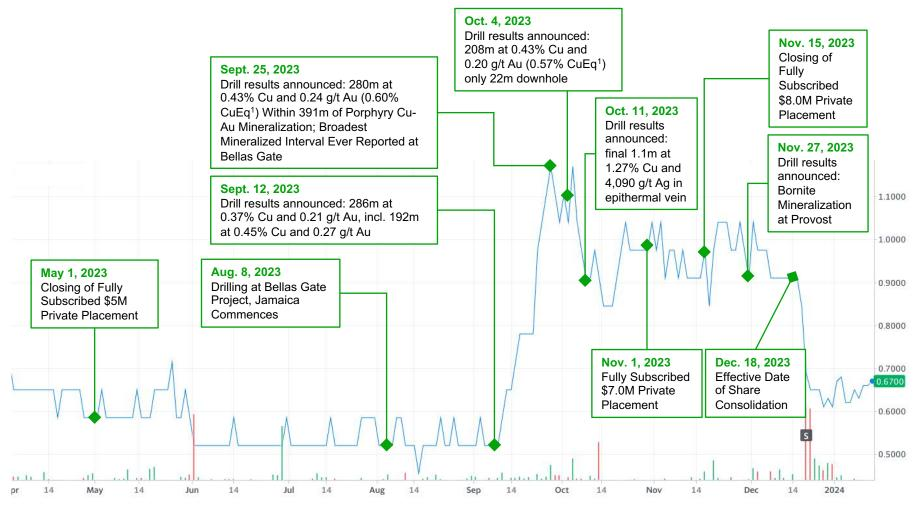
Recent Financing

- C\$7.0M private placement at C\$0.07 (C\$0.91 post consolidation)
- Financing oversubscribed
- Upsized to C\$8.05M due to strong investor demand closed November 15, 2023
- Strong institutional investor participation

 $^{^2\,\}mbox{Post}$ consolidation announced November 1, 2023 and effective December 19, 2023

Share Price Performance vs. News Flow

April 3, 2023 to January 12, 2024

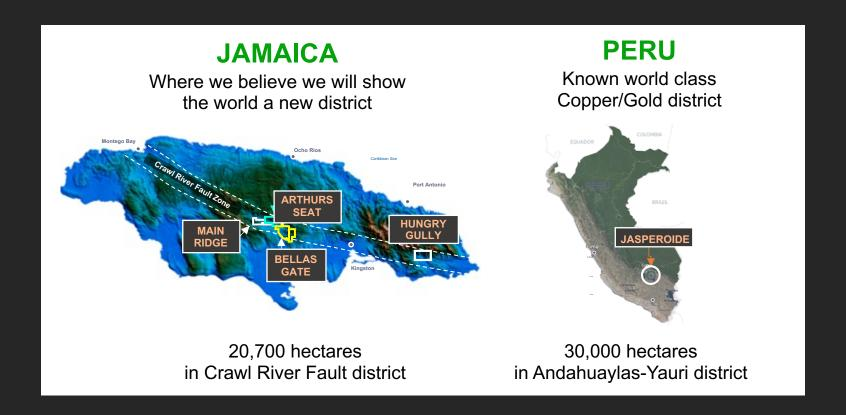


Up to 20,000m drilling planned in Jamaica in 2024



C3 Metals

Focused on creating substantive value through the discovery and development of LARGE COPPER-GOLD DEPOSITS



JAMAICA: Government Supportive & Favorable Environment



Mining **2**nd
Largest Industry
in Jamaica



Bauxite industry

- US\$500-600M annual exports
- Alumina refinery in country



75+ years

Mining law in place (since 1947)



150+

Open-pit limestone / aggregate mines

Jamaican Mining History

- Historical Mining 1600s and 1800s, Spanish and British
- Modern day gold mine (Pennants) closed as recently as 2004
- Supportive government
- Streamlined permitting
 - Two-three months to obtain five year drill permits

JAMAICAN MINERAL SECTOR IS SEEKING INVESTMENT IN METALLIC MINERALS



MINES AND GEOLOGY DIVISION

The Economic Geology Unit is responsible for the identification and evaluation of Jamaica's mineral resources as well as making recommendation for their economic exploitation.

The activities of this unit includes:

Metallic Minerals

The sub-units activities include:

- The identification and evaluation of the precious and base metal potential (gold(Au), silver(Ag), copper(Cu), nickel(Ni), lead (Pb)) of the island.
- To generate a comprehensive metallic mineral database of the island with emphasis on its application to mining and environmental management, epidemiology and agriculture.
- To promote and encourage investment in non-bauxite metallic minerals as a means of diversifying the minerals sector.

Industrial Minerals

MINES AND GEOLOGY DIVISION OF THE MINISTRY OF AGRICULTURE, FISHERIES AND MINES

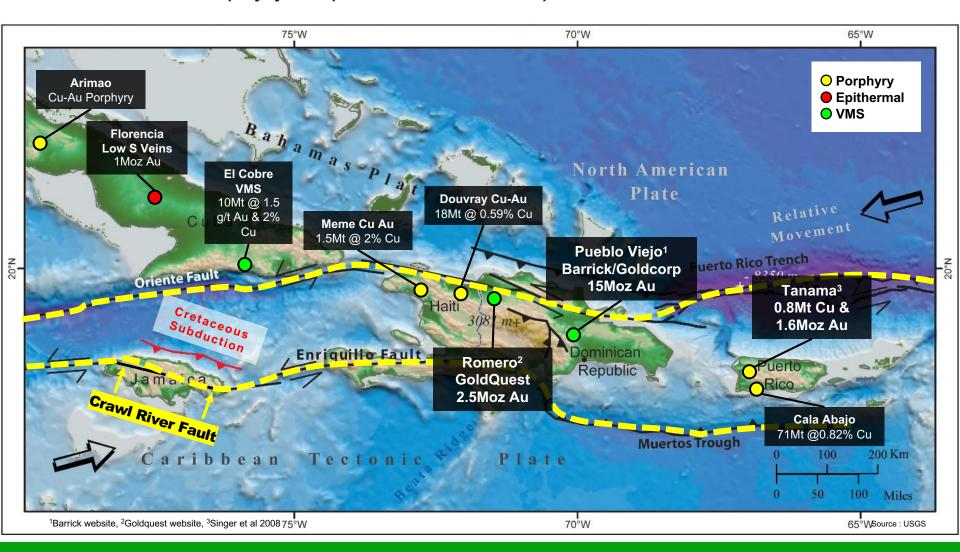
"The identification and evaluation of the precious and base metal potential gold, copper on the island.

"To promote and encourage investment in non-bauxite metallic minerals as a means of diversifying the minerals sector."

Source: https://mgd.gov.jm/economic-geology MINES & GEOLOGY Division

COPPER AND GOLD DEPOSITS OF THE CARRIBEAN

Productive for Porphyry & Epithermal Cu-Au Deposits



JAMAICA – Under-explored Cretaceous Arc

STAMFORD HILL AND CHARING CROSS MINED IN 1800s

62 Adits & Multiple Shafts Sunk



Adit to the 2nd Level at Stamford Mine



Closed adit





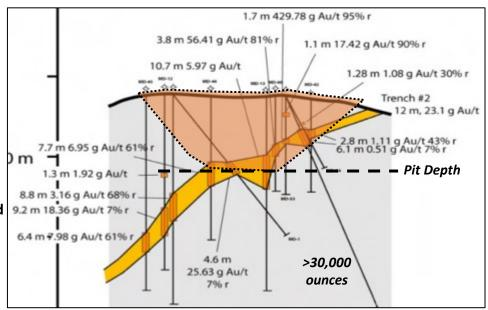
Old mine workings at the Stamford Mine, Bellas Gate SEPL

- British mined high-grade epithermal copper-gold veins in the 1800s
- Stamford Hill and Charing Cross veins mined during the 1850s.
- Operated until 1863
- Reports indicate between 1854-1857, 188 tonnes of copper was shipped to England grading 14.3% Cu.
- Adits between 0.5km to 3.0km from 12 porphyry targets

PENNANTS GOLD MINE (2002 – 2004)

First Gold Deposit in Jamaica to be put into Production

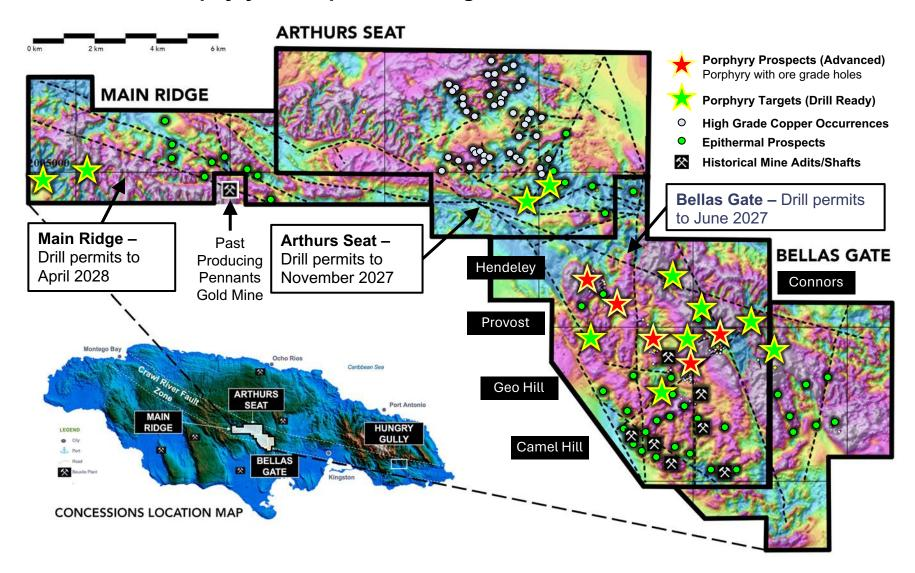
- BHP (1992) defined a 3km gold in soil anomaly, discovered Pennants epithermal veins system
- Orvana (1995-1998) reported bonanza gold grades in Pennants drill holes, including
 - 1.7m @ 429.78g/t gold in MD53
 - 3.8m @ 56.41g/t gold in MD60
 - 4.6m @ 25.63g/t gold in MD1 Visible Gold
 - 9.2m @ 18.36g/t gold in MD12
- Historic resource reported at 72,753t @
 21.32g/t gold, partnered with AusJAM
- AusJAM constructed Pennants in 2002, mine development costs reported at USD 7.5M
- Pennants Mine closed after 2-years, due to low gold price and numerous operations issues, reported to have extracted 16,000oz
- USD 7 million paid to the Jamaican government in royalties (or 4.25%)





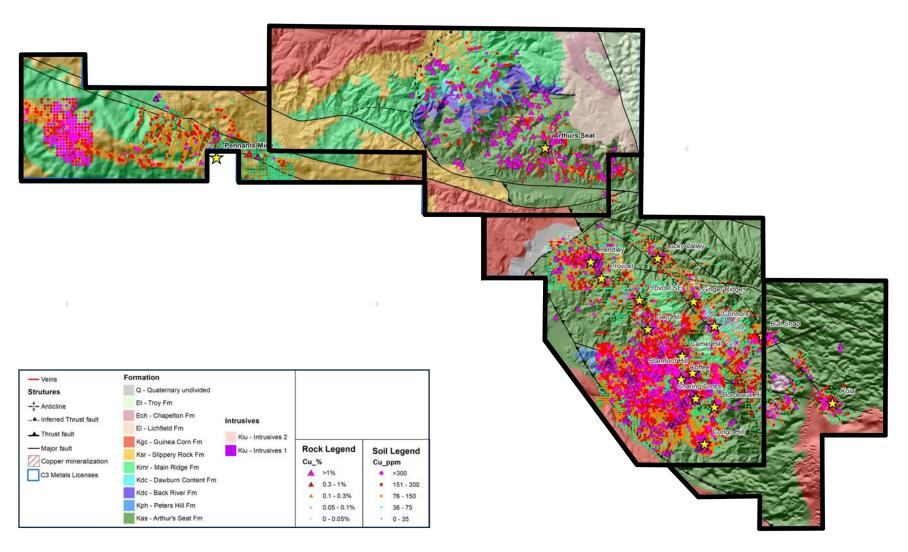
C3 METALS IN JAMAICA: A New & Emerging District

16 Porphyry & 40 Epithermal Targets Identified Over 30km Strike



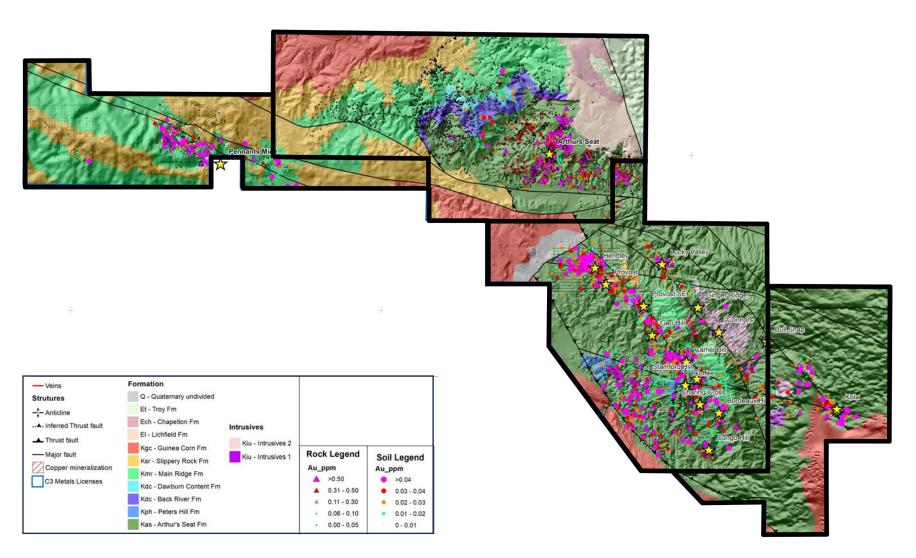
C3 METALS IN JAMAICA: A New & Emerging District

Copper Occurrences



C3 METALS IN JAMAICA: A New & Emerging District

Gold Occurrences



STRETCHING EXPLORATION DOLLARS THROUGH SMART INVESTMENTS

Smart Investment:

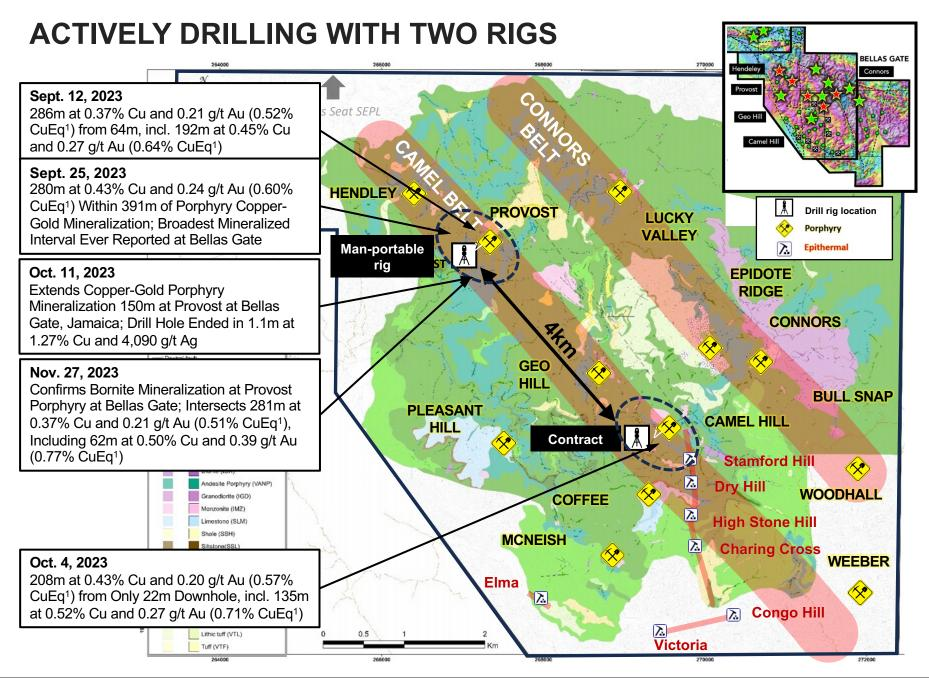
C3 Metal's All-In Drilling Cost Advantage





C3 Metals' owned rig is operating at 25 – 50% of the all-in drilling cost of average contract drilling

C3 Metals Stretches its Investor's Dollars!



CASE STUDY: NEWMONT ACQUISITION OF GT GOLD in 2021

Newmont acquired GT Gold for similar copper grades

Purchase Price	\$311M USD (\$418M CAD)
Indicated	298.0 Mt at 0.28% Cu and 0.36 g/t Au (0.53% CuEq²)
Inferred	542.8 Mt at 0.25% Cu and 0.31 g/t Au (0.47% CuEq²)

C3 Metals' CuEq² grades in recent drilling are in line with the average grade of current operating mines

Operating mines currently have an average grade of 0.53% while copper projects under development have an average grade of 0.39%.

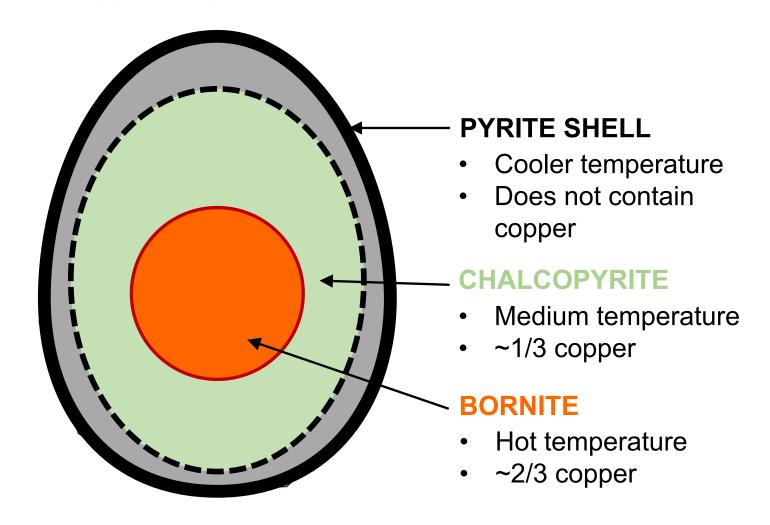
C3 Metals is Current Expanding Tonnes in Jamaica at Grades In-line with Current Operating Mines

¹ Source: MINING.com

²Copper equivalent (CuEq) calculation is for reporting purposes only and was determined based on CuEq (%) = Cu (%) + ((0.7079 × Au g/t)) under metal price assumptions of Copper - US\$3.00/lb, Gold - US\$1,800/oz. As the Bellas Gate project is an early-stage exploration project and there is insufficient metallurgical data to allow for estimation of recoveries, porphyry copper-gold recoveries are estimated based on multiple comparable porphyry-style copper-gold deposits (Alumbrera, Batu Hijau, Fish Lake, Mt Milligan, El Pachon, Agua Rica, Cerro Cassle and Skouries) which averaged 90% recovery for copper and 73% for gold.

EXPLAINING THE DIFFERENT ZONES OF A PORPHYRY

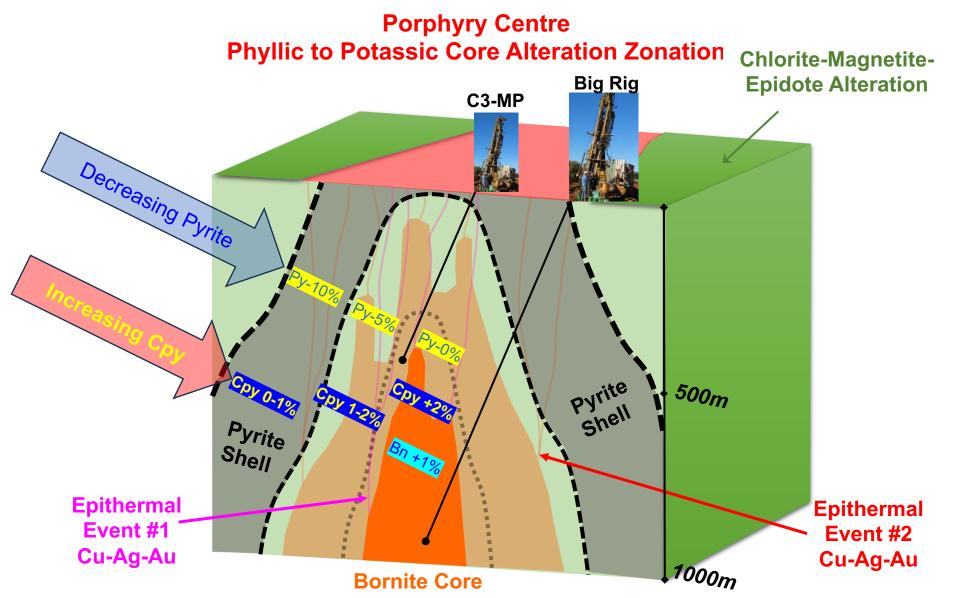
Hard Boiled Egg Analogy



Different sulphide minerals deposit at different temperatures

PROVOST REPRESENTS THE CLASSIC PORPHYRY MODEL

Well Developed Alteration and Sulphide Zonation



PORPHYRY SULPHIDE MINERAL ZONATION

Classic Porphyry, Fully Intact Porphyry System

3-Metre Core Slabs Demonstrate Classic Porphyry Sulphide Mineral Zonation

PYRITE SHELL CHALCOPYRITE BORNITE CORE 0.14% copper & 0.04 g/t gold (0.17% CuEq¹) 0.89% copper & 0.39 g/t gold (1.17% CuEq¹) 1.14% copper & 1.19 g/t gold (1.98% CuEq¹)

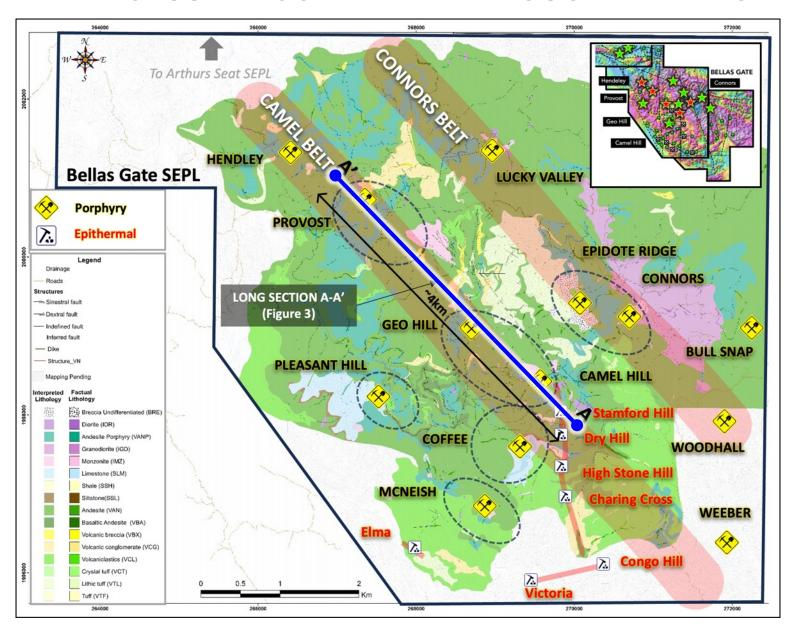
Pyrite Rich, Kaolinite Altered......Transitions to Chalcopyrite Rich......"Bornite" in the Core

PVT0825-001 (412.0m)

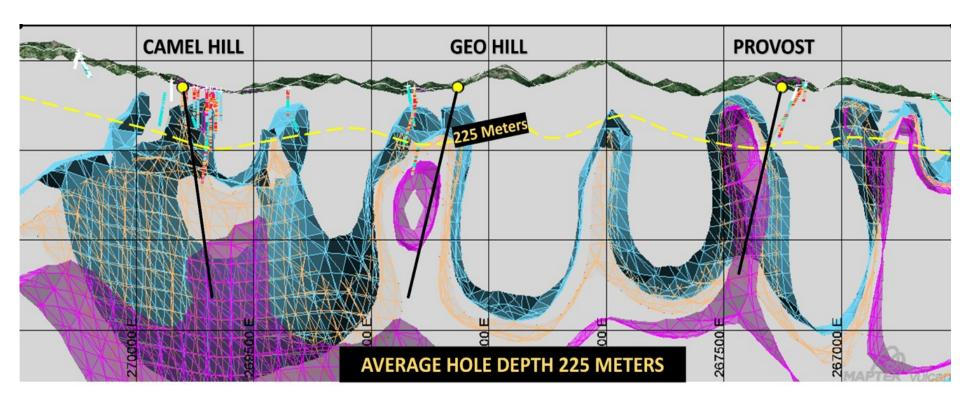
PVT0825-001 (503.0m)

PVT0825-001 (184.8m)

PORPHYRY CLUSTER CONFIRMED THROUGH DRILLING



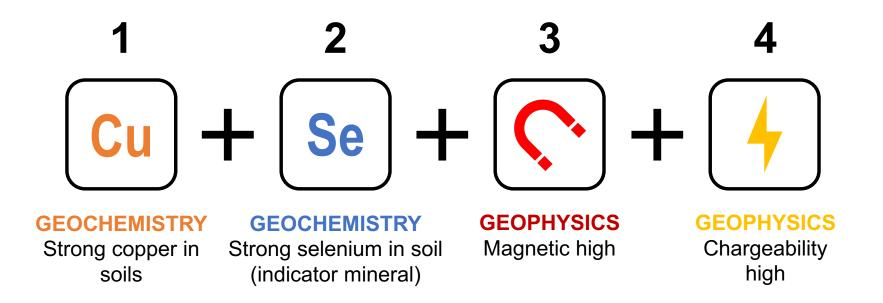
MULTIPLE PORPHYRIES OVER 4KM TREND WITH LIMITED SHALLOW DRILLING



Previous drilling averaged 225m depth

Deeper drilling underway with grades improving at depth

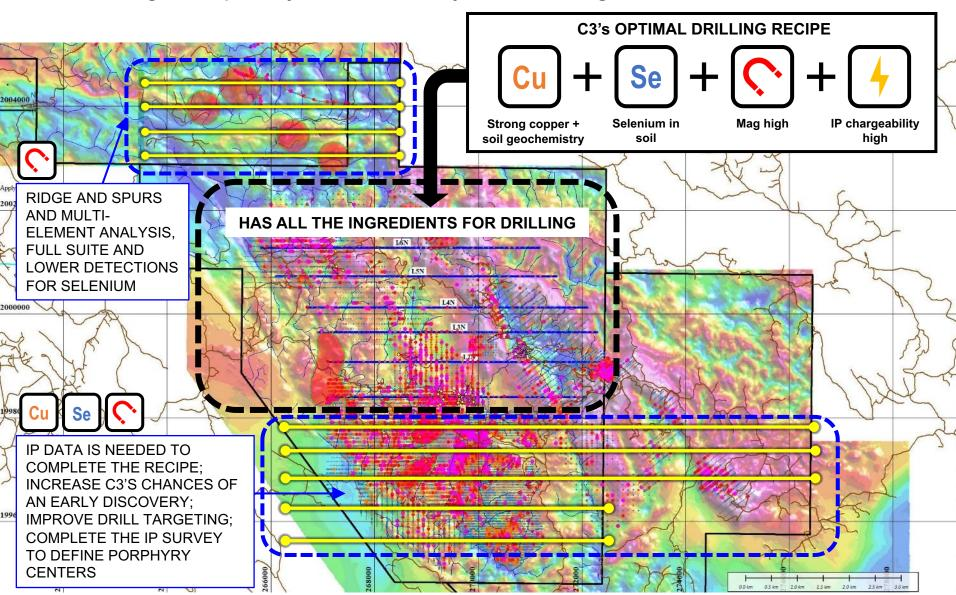
OUR DRILL TARGETING RECIPE FOR SUCCESS



When we have all four ingredients, we have been encountering strong copper mineralization

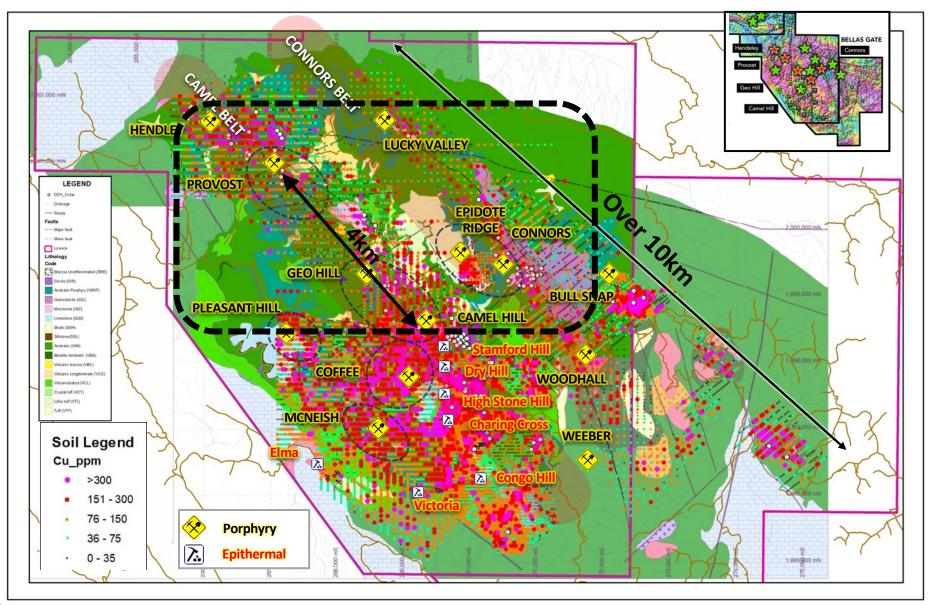
2024 Plan – Up To 20,000m of Drilling

Evaluating Multiple Hydrothermal Systems Along 3-Mineral Belts



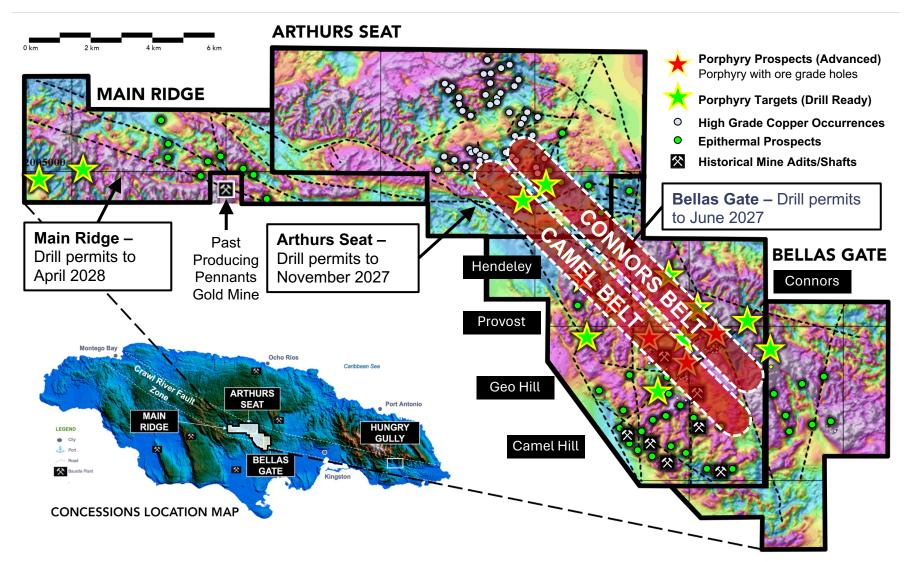
BELLAS GATE MULTI-KILOMETRE SCALE COPPER IN SOIL ANOMALY

Multi-Element Geochemistry (Cu-Au-Se-Mo) Confirms Multiple Porphyry



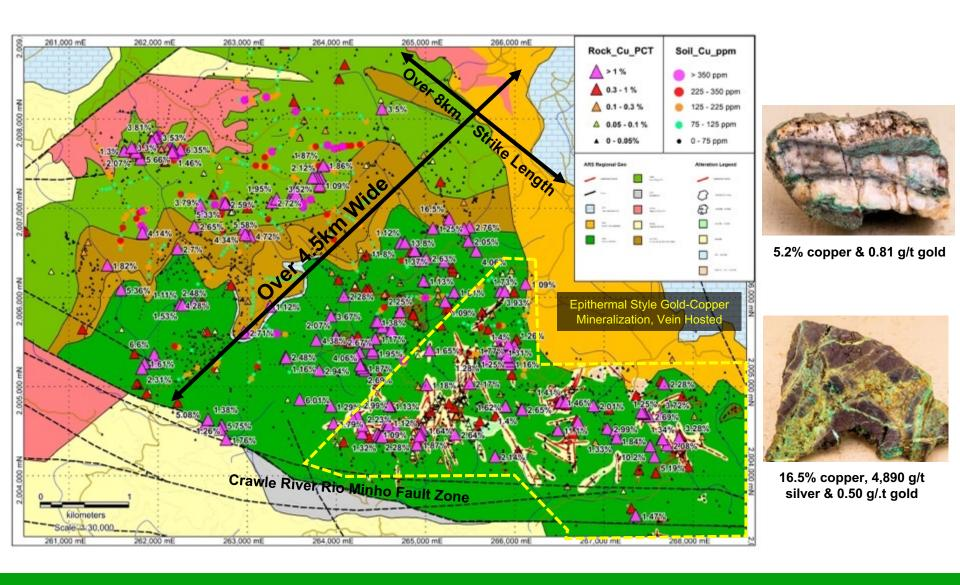
ARTHURS SEAT (60km²) - NEW DISCOVERY

No Geologist Had Walked the Ground Since Noranda 1963



HOST TO AN EXTENSIVE FIELD OF EPITHERMAL VEINS POTENTIAL 15KM BY 5KM


ARTHURS SEAT DISCOVERY - 2022



Discovered 8.0km by 4.5km Copper-Gold Zone

MINERALIZATION EXTENDS BEYOND PENNANTS MINE

Multiple High-Grade Gold & Copper Zones Field Confirmed



C3 METALS IN JAMAICA: SUMMARY









- Secured over 20,000 hectares of prospective copper-gold exploration licenses in an under-explored, mining-friendly jurisdiction
- Have identified 16 porphyry and 40 epithermal prospects
- Actively drilling at Bellas Gate with two drill rigs
- Up to 20,000m program underway
- Collecting soil, IP and geophysics to identify future targets
- All-in cost: \$150-200 CAD per metre

C3 Metals

Focused on creating substantive value through the discovery and development of LARGE COPPER-GOLD DEPOSITS





PERU: A Copper Legacy



2nd

Largest
Worldwide
Copper Producer



11%

of Global Copper Production



10%

of Peru's GDP



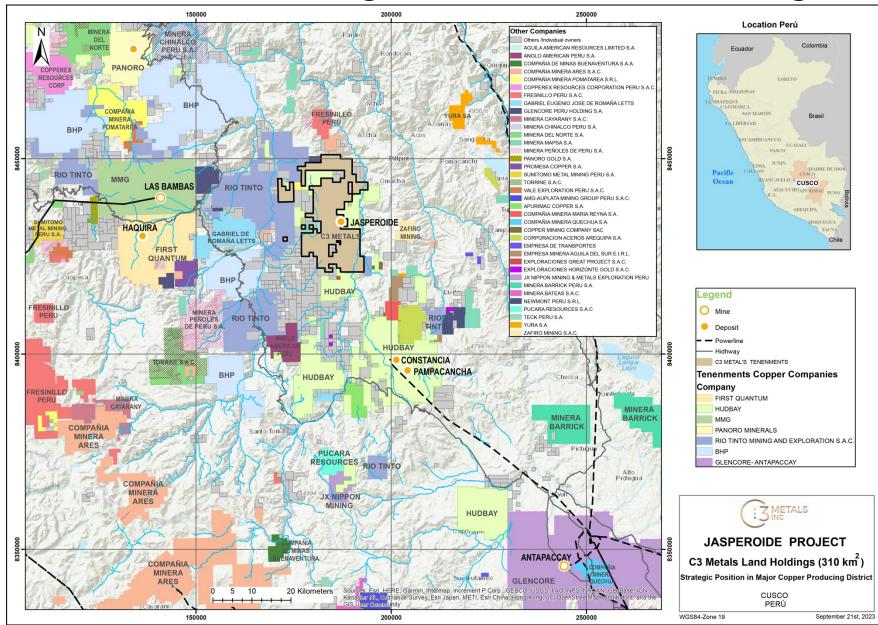
2.2M

metric tonnes produced in 2022

Rich Mining History

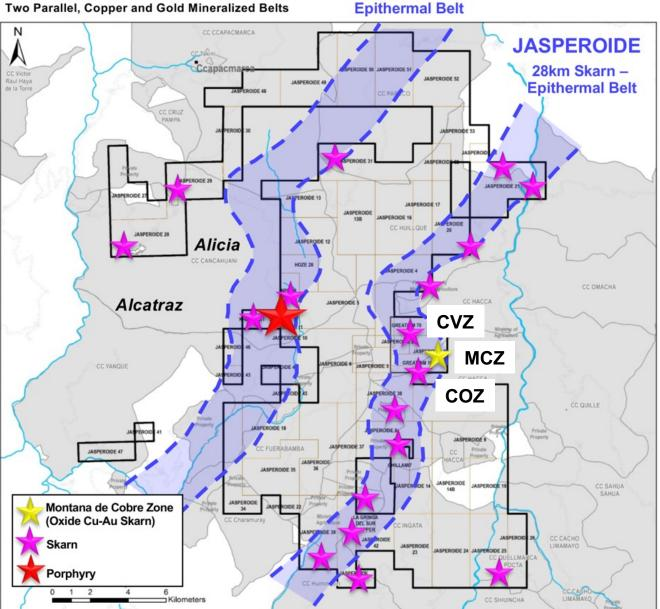
- History of copper mining dating back thousands of years.
- Attracts significant investments from international mining companies due to the country's favorable geology and mining-friendly policies.
- Cerro Verde Mine one of the largest copper mines in the world in operation since the 1970s.
- Continues to thrive with ongoing exploration projects and the discovery of new copper deposits

C3 Metals in PERU: Strategic 30,000-Hectare Land Package



DISTRICT SCALE PORPHYRY/SKARN POTENTIAL

KHALEESI Porphyry – Skarn-Epithermal Belt



MAIDEN RESOURCE - Montaña de Cobre Zone

Mineral Resource Category	Tonnes (Kt)	Copper Grade (%)	Gold Grade (g/t)	Contained Copper (M lbs)	Contained Gold (K oz)	Total Tonnes in Conceptual Pit
Measured	28,636	0.60	0.24	380.0	218.2	
Indicated	23,304	0.37	0.15	189.1	108.6	
Measured & Indicated	51,940	0.50	0.20	569.1	326.8	97,057
Inferred	4,005	0.32	0.11	28.3	14.6	

Notes:

- 1. The Mineral Resource estimate has an effective date of 1 May 2023 and the estimate was prepared using the definitions in CIM Definition Standards (10 May 2014).
- 2. The CCPS used to calculate the Mineral Resource estimate uses a copper price of \$3.75/lb, a copper recovery of 75%, an open pit mining unit cost of \$2.35/t, processing costs of \$4.66/t and G&A cost of \$1.37/t. The breakeven cut-off grade using these parameters is 0.14% copper.
- 3. Mineral Resources are reported in relation to a CCPS in order to demonstrate reasonable prospects for eventual economic extraction, as required by the definition of Mineral Resource in NI 43-101; mineralization lying outside of the pit shell is excluded from the Mineral Resource. Potential revenue from gold was not considered for the development of the constraining pit shell; the Mineral Resource estimate is not dependent on recovering gold.
- 4. The quantity and grade of reported Inferred Mineral Resources in this estimate are uncertain in nature and there has been insufficient exploration to define these Inferred Mineral Resources as Indicated or Measured Mineral Resources.
- 5. All figures are rounded to reflect the relative accuracy of the estimate and therefore numbers may not appear to add precisely.
- 6. Mineral Resources that are not Mineral Reserves do not have demonstrated economic viability.
- 7. The Mineral Resource estimate is prepared by IMC of Tucson, AZ, under the direction of Michael G. Hester, FAusIMM, a Qualified Person.

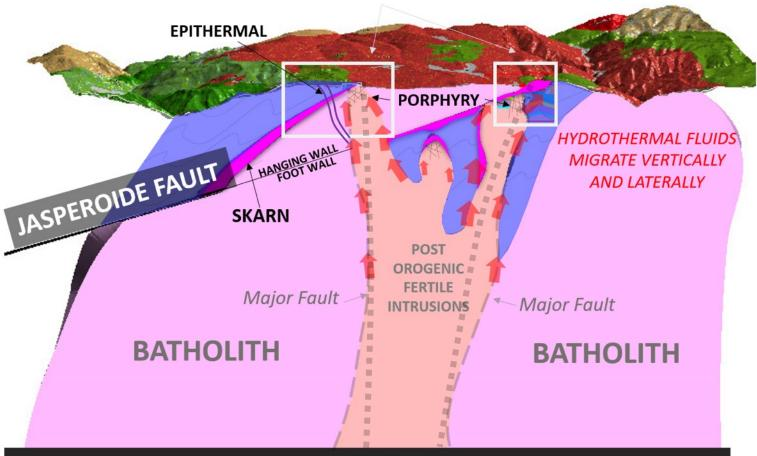
INTRUSIONS EXPLOIT "DEEP SEATED" FAULTS

Parallel Porphyry, Skarn & Epithermal Mineralized Belts

KHALEESI BELT

JASPEROIDE BELT

NESTED & NEAR SURFACE COPPER-GOLD PORPHYRY, SKARN & EPITHERMAL DEPOSITS



Copper and Gold-Rich Hydrothermal Fluids "Punch Through" or "Migrate" along the Jasperoide Thrust Faults, Two Systems Appear Spatially Associated

C3 METALS: Land Packages Put Together. Time to DRILL!

Current market cap of ~C\$40M



Up to 20,000m drilling planned in Jamaica in 2024



Jamaica: At least 16 porphyry and 40 epithermal targets over 30km strike extent



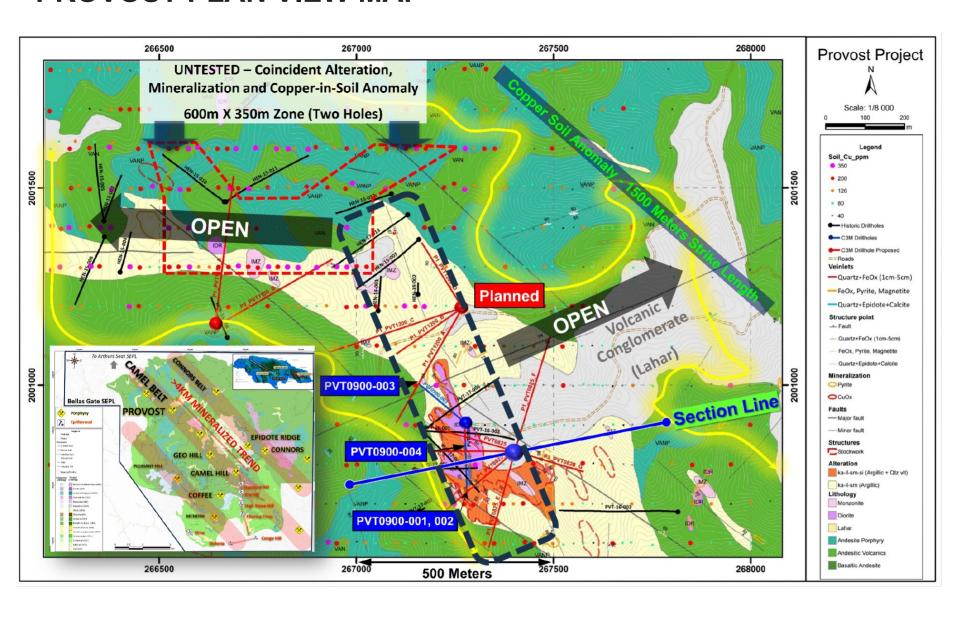
Maiden resource in Peru underpins value and protects downside



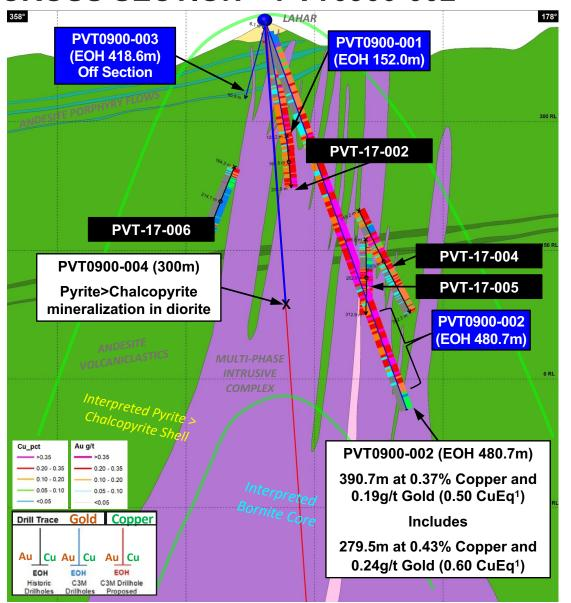
Peru offers exposure to large, strategic concession package in world-class, copper-gold district



PROVOST PLAN VIEW MAP

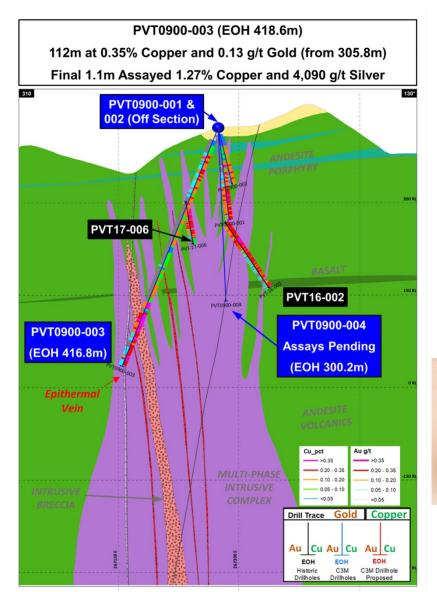


PROVOST CROSS SECTION – PVT0900-002




¹ Copper equivalent (CuEq) calculation is for reporting purposes only and was determined based on CuEq (%) = Cu (%) + ((0.7079 × Au g/t) under metal price assumptions of Copper - US\$3.00/lb, Gold - US\$1,800/loz. As the Bellas Gate project is an early-stage exploration project and there is insufficient metallurgical data to allow for estimation of recoveries, porphyry copper-gold recoveries are estimated based on multiple comparable porphyry-style copper-gold deposits (Alumbrera, Batu Hijau, Fish Lake, Mt Milligan, El Pachon, Aqua Rica, Cero Cassle and Skouries) which averaged 90% recovery for copper and 73% for gold. A nominal cut-off of 0.2% CuEq is used for the reporting of potentially significant intercepts and higher-grade cut-offs are 0.4% CuEq. Maximum contiguous dilution within each intercept is 10m for 0.2% and 0.4% CuEq. Samples have been composited to two and maximum three metre lengths.

PROVOST CROSS SECTION – PVT0900-003



What We Have Learned At Provost

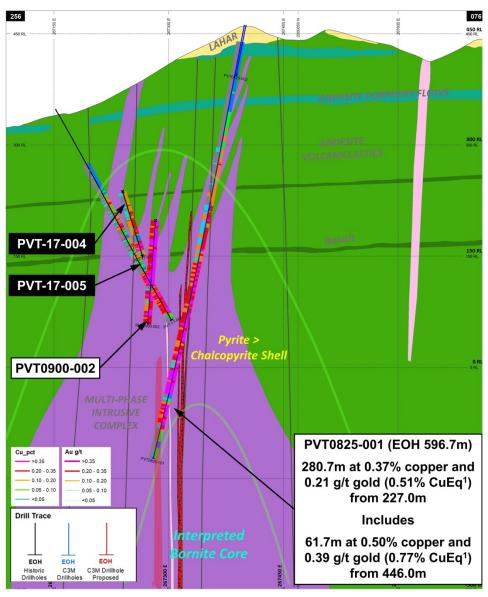
- ✓ Both andesite (green) and diorite (purple) units are mineralized
- √ Higher grades in diorite (purple)
- Epithermal veins overprint the porphyry mineralization
- Epithermal veins significantly increase the copper and precious metals grade (gold and/or silver) within the porphyry
- ✓ Multi-pulse system confirmed



PVT0900-002 - 3.0m sample assayed 0.86% copper and 0.53 g/t gold (1.24% CuEq¹)

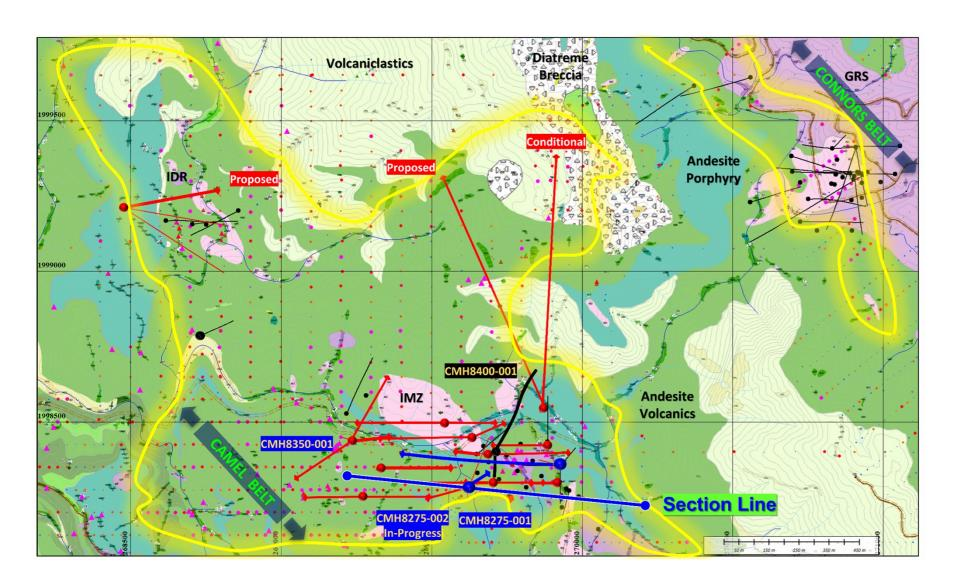
¹ Copper equivalent (CuEq) calculation is for reporting purposes only and was determined based on CuEq (%) = Cu (%) + ((0.7079 × Au g/t) under metal price assumptions of Copper - U\$\$3.00/lb, Gold - U\$\$1,800/oz. As the Bellas Gate project is an early-stage exploration project and there is insufficient metallurgical data to allow for estimation of recoveries, porphyry copper-gold recoveries are estimated based on multiple comparable porphyry-style copper-gold deposits (Alumbrera, Batu Hijau, Fish Lake, Mt Milligan, El Pachon, Aqua Rica, Cerro Cassle and Skouries) which averaged 90% recovery for copper and 73% for gold. A nominal cut-off of 0.2% CuEq is used for the reporting of potentially significant intercepts and higher-grade cut-offs are 0.4% CuEq. Maximum ontiquous dilution within each intercept is 10m for 0.2% and 0.4% CuEq. Samples have been composited to two and maximum three metre lengths.

PROVOST CROSS SECTION - PVT0825-001

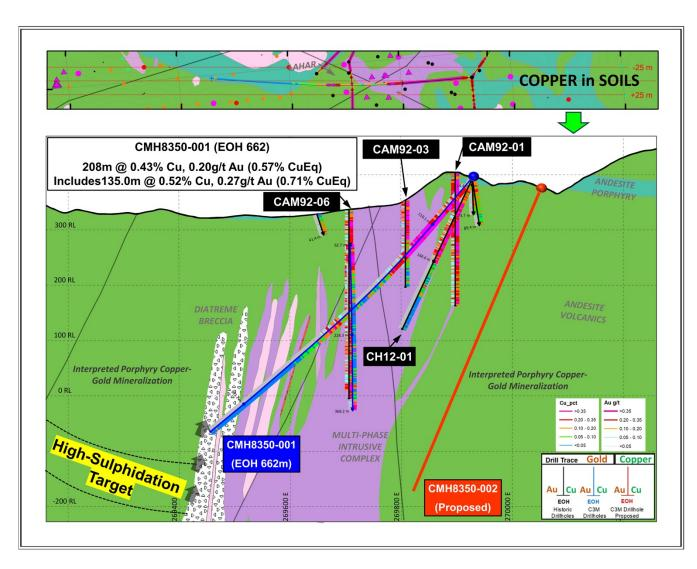


^{*}Copper equivalent (CuEq) calculation is for reporting purposes only and was determined based on CuEq (%) = Cu (%) + ((0.7079 × Au g/t) under metal price assumptions of Copper - U\$\$3.00/lb, Gold - U\$\$1,800/oz. As the Bellas Gate project is an early-stage exploration project and there is insufficient metallurgical data to allow for estimation of recoveries, porphyry copper-gold exposers (Alumbrera, Batu Hijau, Fish Lake, Mt Milligan, El Pachon, Agua Rica, Cerro Cassle and Skouries) which averaged 90% recoper and 73% for gold. A nominal cut-off of 0.2% CuEq is used for the reporting of potentially significant intercepts and higher-grade cut-offs are 0.4% CuEq. Maximum contiguous dilution within each intercept is 10m for 0.2% and 0.4% CuEq. Samples have been composited to two and maximum three metre lengths.

CAMEL HILL PLAN MAP VIEW



CAMEL HILL CROSS SECTION – CMH8350-001



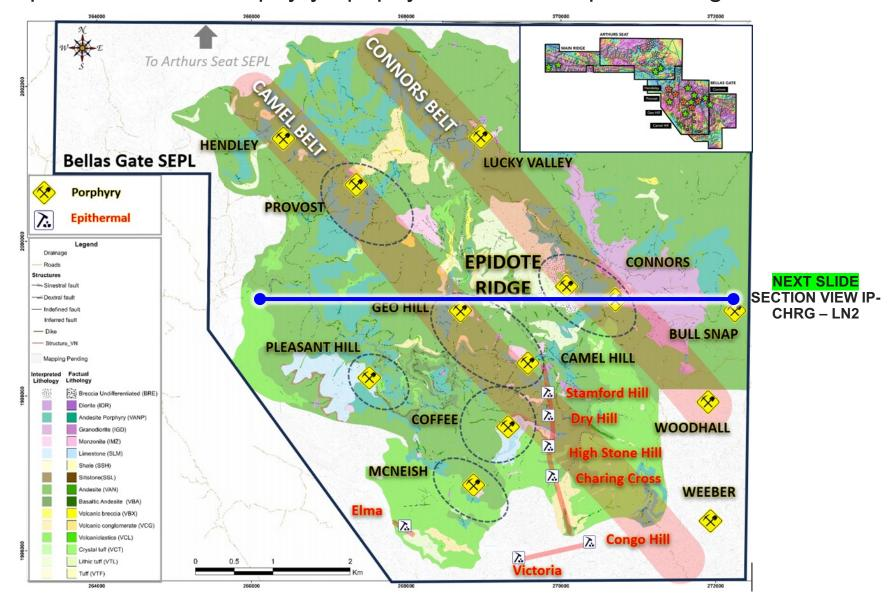
What We Have Learned At Camel Hill

- ✓ Both andesite (green) and diorite (purple) units are mineralized
- ✓ Higher grades in andesite (green) near surface due to interpreted hypogene enrichment
- ✓ Epithermal veins overprint the porphyry mineralization
- Multi-pulse system confirmed
- Multiple pyrite shells

Copper equivalent (CuEq) calculation is for reporting purposes only and was determined based on CuEq (%) = Cu (%) + ((0.7079 × Au g/t) under metal price assumptions of Copper - US\$3.00/lb, Gold - US\$1,800/oz. As the Bellas Gate project is an early-stage exploration project and there is insufficient metallurgical data to allow for estimation of recoveries, porphyry copper-gold exposers on multiple comparable porphyry-style copper-gold deposits (Alumbrera, Batu Hijau, Fish Lake, Mt Milligan, El Pachon, Aqua Rica, Cerro Cassle and Skouries) which averaged 90% recovery for copper and 73% for gold. A nominal cut-off of 0.2% CuEq is used for the reporting of potentially significant intercepts and higher-grade cut-offs are 0.4% CuEq., Maximum continuous dilution within each intercept is 10m for 0.2% and 0.4% CuEq. Samples have been composited to two and maximum three metre lengths.

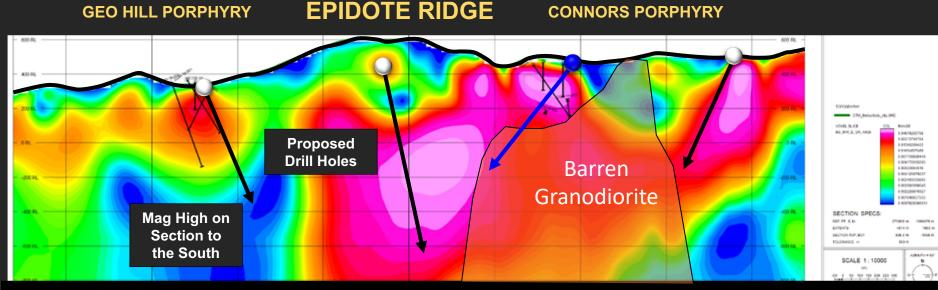
BELOW EPIDOTE RIDGE IS POTENTIAL SOURCE

Multiple Mineralized Porphyry Apophyses Encircle Epidote Ridge

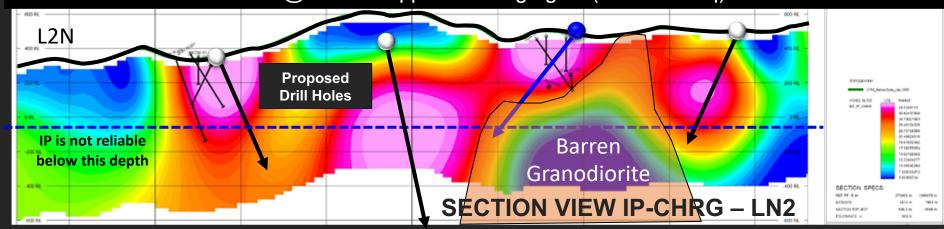


EPIDOTE RIDGE - GEO HILL - CONNORS CONNECTION

Mag and IP Converge with Depth, Interpreted Bornite-Core



C3 Metals' Drill Hole September 2022 CON9325-001 Assayed 309m @ 0.44% copper & 0.33 g/t gold (0.67% CuEq)

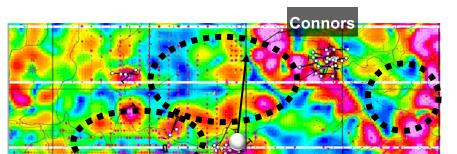


MULTIPLE KNOWN PORPHYRIES MAY CONVERGE AT DEPTH

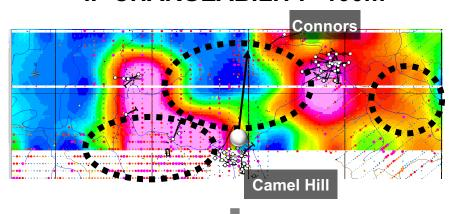
All Drilling Currently Relatively Shallow

Camel Hill



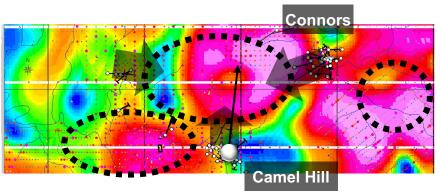


IP CHARGEABILITY -100m

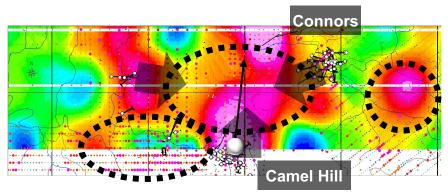


Anomalies Converge at Depth Below Epidote Ridge

MAGNETIC VECTOR INVERSION -400m



IP CHARGEABILITY -400m



Over 20,000 hectares in a Jurisdiction with...

THE RIGHT RECIPE FOR SUCCESS











- ✓ Stable, democratic government
 - Multi-party system
 - Elections every five years
- Mining is the second largest industry
- Over 150 open pit mines today
- √ 70+ year mining history
- Mining law in place and followed for over 75+ years

- English speaking
- Supportive local communities
- Multi-kilometre copper-gold trend with copper in:
 - soil
 - rock chip samples
 - limited pre-2022 drilling
 - drilling 2022 and 2023

STRONG COMMUNITY RELATIONS ARE CRITICAL

Community Engagement and Involvement

CORPORATE SOCIAL RESPONSIBILITY

- Contact, Communicate and Involve Community
- Stakeholder engagement started on Day 1
 - Consultation with local community x3
 - Identify inhabitants and landowners
 - Social baseline survey
 - Identify CSR programs
 - Initiate CSR programs pre-mineral exploration
 - Constant communication with stakeholders
- Undertaking Small Business, Agriculture, Education and Infrastructure CSR programs
- Evaluating the waterline and road systems, which the community requires assistance with

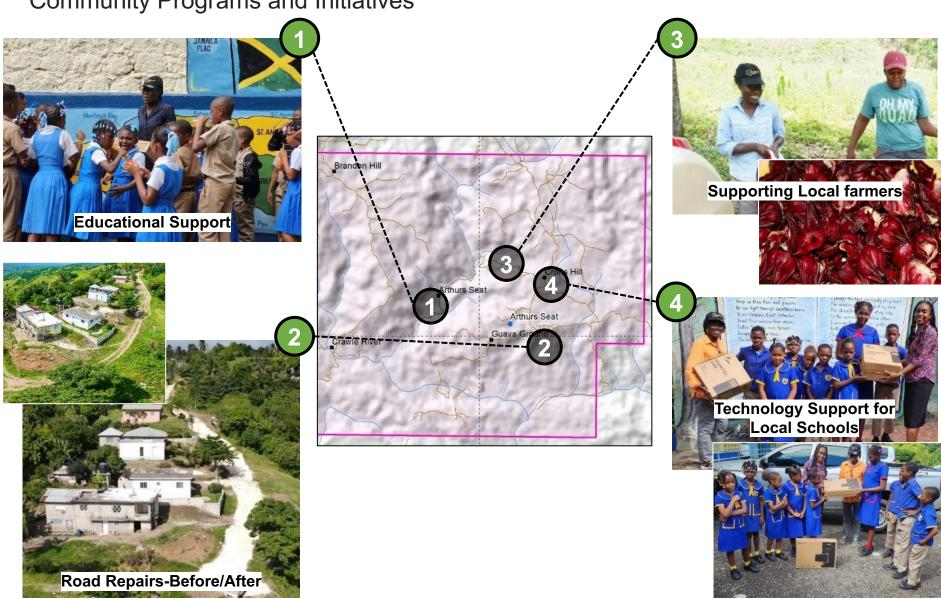






COMMUNITY ENGAGEMENT

Community Programs and Initiatives



PARTNERING with RCF FOUNDATION & NINE MILES OF SMILES

Launching Partnership Program in 2024

COMMUNITY HEALTHCARE PARTNER

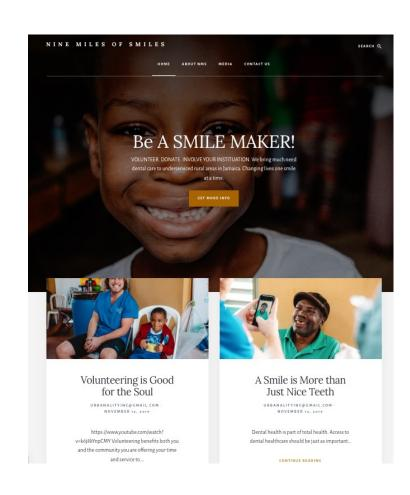
- Nine Miles of Smiles (NMS) is a non-profit volunteer organisation that provides free dental care to underserviced areas in Jamaica.
- Our goal is to work together and launch a sustainable program in isolated communities in proximity to C3 Metals' projects.

GRANT APPROVED

- RCF Foundation approved NMS grant application for US\$25,000.
- C3 Metals to also make a US\$10,000 contribution early 2024, bringing the total to US\$35,000.

ADDITIONAL C3 METALS CONTRIBUTIONS

- In-kind donations of the use of our facilities and resources
- Donation to update the existing NMS web presence (website and social media outreach)



PLANNED COMMUNITY TRAINING FACILITY

Successful CSR Programs Critical to C3 Metals Success

